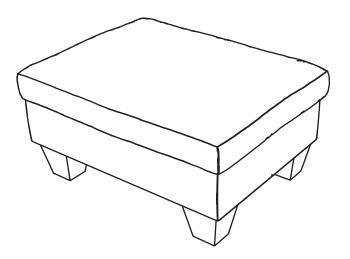
ASSEMBLY INSTRUCTION -



VENDOR CODE: TXNS STOCK#:8180-35 OTTOMAN SKU#:10481822 SKU#:10481834





Part Location

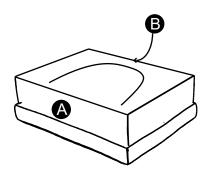


VENDOR CODE: TXNS STOCK#:8180-35 OTTOMAN SKU#:10481822 SKU#:10481834

MANUFACTURED FOR ROOMS TO GO

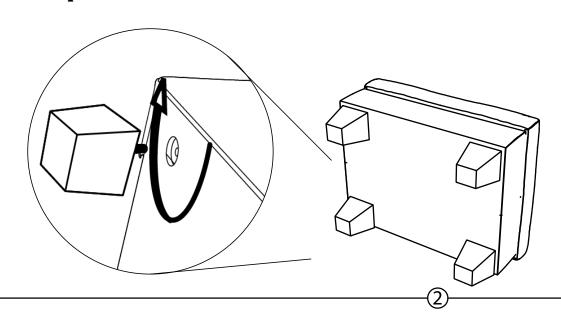
TOOLS REQUIRED: NO			
PART LIST			
NO	Description	Sketch	Quantity
A	OTTOMAN		1
В	FEET		4
С	PLASTIC WASHERS		4

Feet (part B) are stored in base of ottoman (part A)

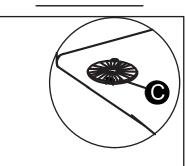


Step 1

Screw in legs (part B) into ottoman base (part A) by rotating clockwise.



OPTIONAL



Adjust each leg by inserting a washer (C) to make it even and level with the floor.