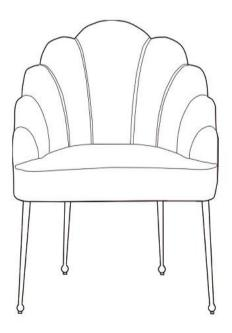
#### **Daisy Petite Velvet Chair**

## TOV FURNITURE

TOV-S4924/TOV-S4925/TOV-S4926

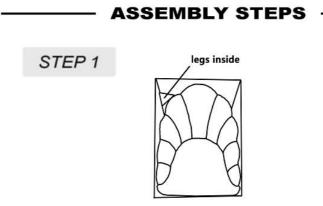
# DAISY

### ASSEMBLY INSTRUCTIONS



LABEL	PICTURE	DESCRIPTION	QTY
А		SOFA	1
В		LEG	4

PARTS LIST -



> Please open the carton and find the small triangle box> Open the small triangle box to take the four legs.

LABEL	PICTURE	DESCRIPTION	QTY	
С		bolt	12	
D		wrench	1	

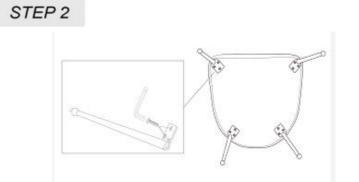
HARDWARE

#### **BEFORE BEGINNING ASSEMBLY:**

Read instructions cover to cover

Have two adults on hand for assembly

- Do NOT assemble on flooring or carpet. Assemble on a clean nonmarring surface (ex: packing foam)
- Save all packaging until assembly is completed



> Please find the hole which marked at bottom. Put legs at the right location.> Fix the screws by wrench on the hole one by one. Total 3 screws for one leg.> Fix other legs as the same way as first one

#### CARE & MAINTENANCE



Do not put hot items directy on furniture surface.



Do not clean furniture with harsh cleansers or polish.



Dust and pick up spills using a clean, non-colored, lint-free cloth.



Stains may be removed with mild soap solution and a damp cloth.



Do not place furniture under direct sunlight.



Do not place furniture near heating or colling vents.



Do not write on furniture without a padded barrier to protect the surface.



Do not place furniture outside, for indoor use only.