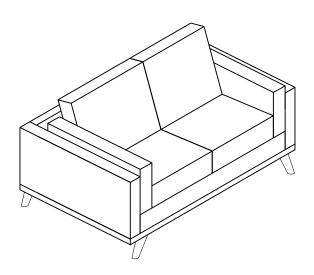


# **HNCL**

9650-LS LOVESEAT

SKU#14296506,14296518,14297015

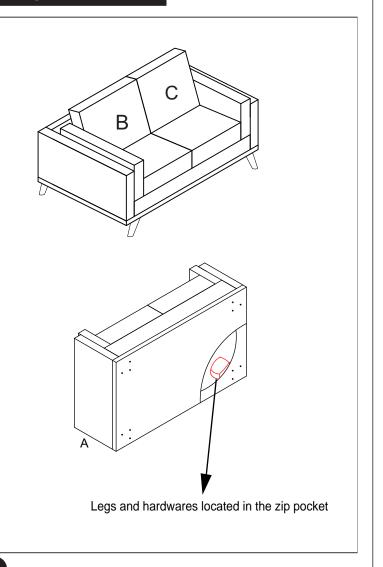
Manufactured for Rooms To Go



LOVESEAT

## LIST OF PARTS

TOOLS REQUIRED:SCREWDRIVER (Not Included)			
NO	Description	Item	QTY
A	Lvst Body		1
В	LAF Backrest		1
С	RAF Backrest		1
D	Wood Leg		4
E	Cross-head Bolt M8 x 30mm Thread		12

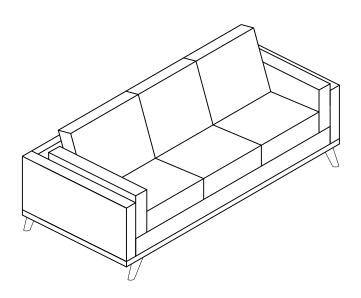




# **HNCL**

9650-SF SOFA SKU#14197013,14196504,14196516

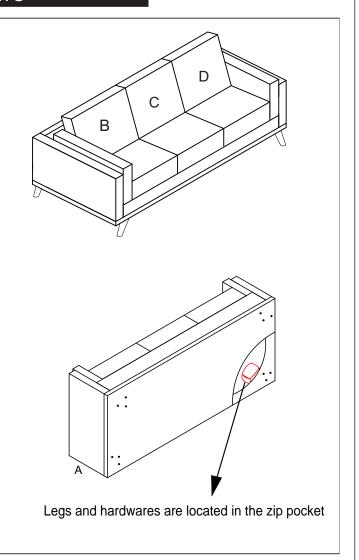
Manufactured for Rooms To Go



## **SOFA**

# LIST OF PARTS

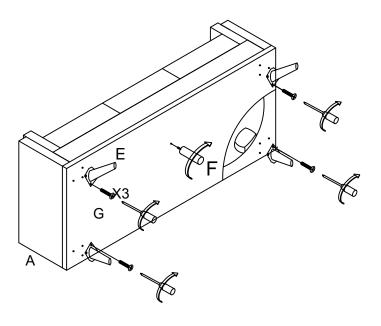
TOOLS REQUIRED:SCREWDRIVER (Not Included)				
NO	Description	Item	QTY	
Α	Sofa Body		1	
В	LAF Backrest		1	
С	Middle Backrest		1	
D	RAF Backrest		1	
E	Wood Leg		4	
F	Middle Support Leg		1	
G	Cross-head Bolt M8 x 30mm Thread	Ť	12	



## **ASSEMBLY INSTRUCTION**

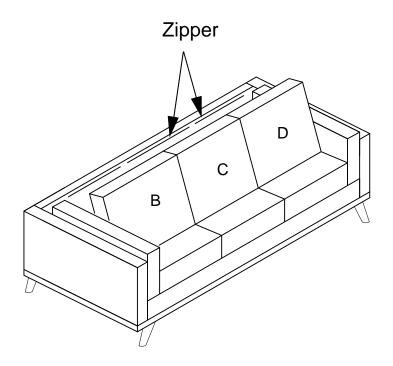
#### Step1

Take off the legs **E,F** and hardware **G** from the zip pocket at the bottom of the sofa. Align wood legs E to the pre-drilled holes,insert bolts,then use screwdriver to tight the legs. Insert the bolt of the middle support legs **F** in the pre-drilled holes at the central thenturn the leg clockwise until the leg are tightened.



#### Step 2

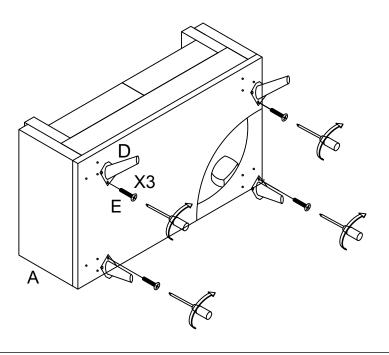
Attach the backrests **B,C,D** to back frame by zippers.



## **ASSEMBLY INSTRUCTION**

### Step1

Take off the legs **D** and hardware **E** from the zip pocket at the bottom of the furniture. Align wood legs **D** to the pre-drilled holes,insert washers and bolts,then use screwdriver to tight the legs.



## Step 2

Attach the backrests **B,C** to back frame by zippers.

