
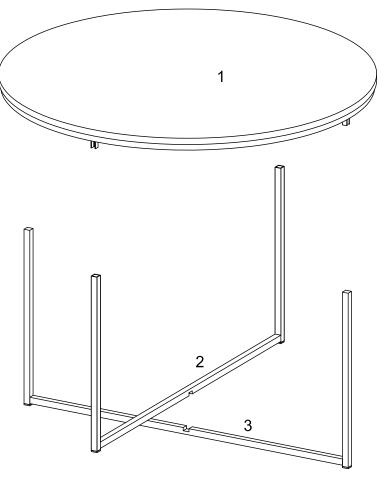
Item # : AF36ALCT Assembly Instructions



Please visit our website for the most current instructions, assembly tips, report damage, or request parts. www.walkeredison.com

Revised 03/2017

Parts List

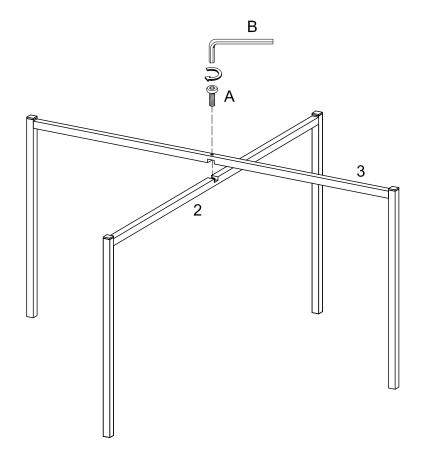


Hardware List

A M6x10mm Bolt 5 pcs

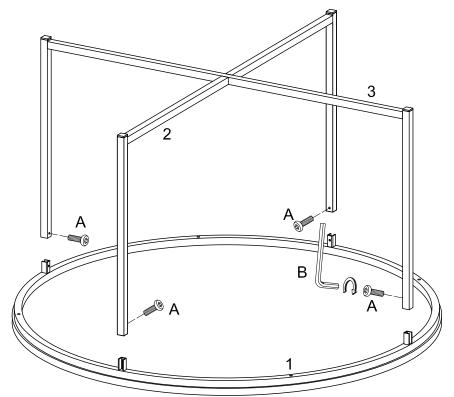
B M4mm Wrench 1 pc





Use wrench (B), to secure legs (2,3) with bolt (A).

Step 2



Use wrench (B), to secure legs (2,3) to table top (1) with bolts (A).

