

# PARTS LIST / LISTE DES PIÈCES / LISTA DE PIEZAS

ITEM NO. / ARTICLE NO. / ARTICULO NO: D327-101

DESCRIPTION / DESRIPCIÓN :Silver Leaf Console / Console / Consola

## **WARNING**

Serious or fatal crushing injuries can occur from furniture lipover. To help prevent lipover:

Install (pover restriant provided.

- Install over restriant provided.

- Place heavies items in the lowest drawers.

- Do not set TV's or other heavy objects on top of this product, unless the product is specifically designed to accommodate them.

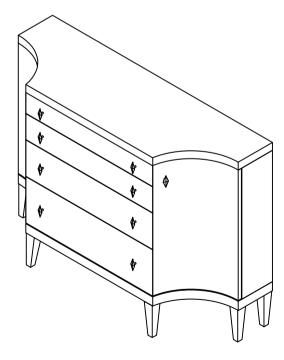
- Newer allow dritten to dianto or hang on drawers, doors, or shelves.

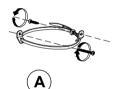
- Newer poen more than one drawer at a time.

(OR)

- Do not defeat or remove the drawer intentions.

system.
Use of tipover restraints may only reduce, but not eliminate, the risk of tipover.
This is a permanent label. Do not remove!





x1 Furniture Tipping Restraint x1 Systeme antibasculement

x1 Control para evitar vulcos



# ASSEMBLY INSTRUCTIONS / NOTICE DE MONTAGE / INSTRUCCIONES DE MONTAJE

ITEM NO. / ARTICLE NO. / ARTICULO NO: D327-101

DESCRIPTION / DESRIPCIÓN :Silver Leaf Console / Console / Consola

# **WARNING**

Serious or fatal crushing injuries can occur from furniture tip-over. To help prevent tip-over:

- Install tipover restraint provided.

- Place heavest items in the lowest drawers.

- Do not set TV's or other heavy objects on top of this product, unless the product is specifically designed to accommodate them.

- Never allow children to dimb or hang on drawers, doors, or shelves.

- Never pen more than one drawer at a time.

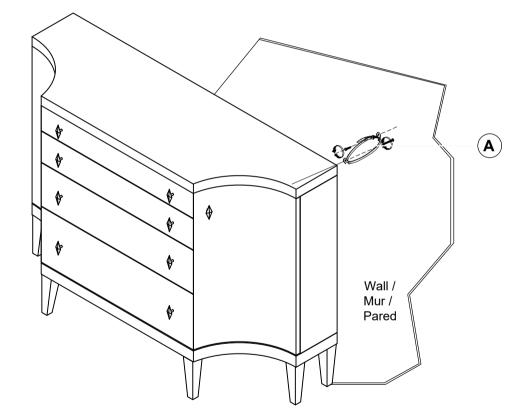
(OR)

- Do not defeat or remove the drawer interlock system.

Use of tipover restraints may only reduce,

but not eliminate, the risk of tipover.
This is a permanent label. Do not remove!

Step 1 Étape 1 Paso 1



\* Replaceable Part

## REPLACEABLE PART / PARTIE REMPLACABLE / PARTE REEMPLAZABLE


ITEM NO. / ARTICLE NO. / ARTICULO NO: D327-101

DESCRIPTION / DESRIPCIÓN :Silver Leaf Console / Console / Consola

## **WARNING**

Serious or fatal crushing injuries can occur fron furniture tip-over. To help prevent tip-over: - Install tipover restraint provided. -Place heaviest items in the lowest drawers. - Do not set TV's or other heavy objects on too of this product, unless the product is specifically designed to accommodate them. - Never allow children to climb or hang on drawers, doors, or shelves. - Never open more than one drawer at a time. - Do not defeat or remove the drawer interlock

Use of tipover restraints may only reduce, but not eliminate, the risk of tipover.
This is a permanent label. Do not remove!





x10 RD327-101-Knob with Screw 🖈

\* Replaceable Part