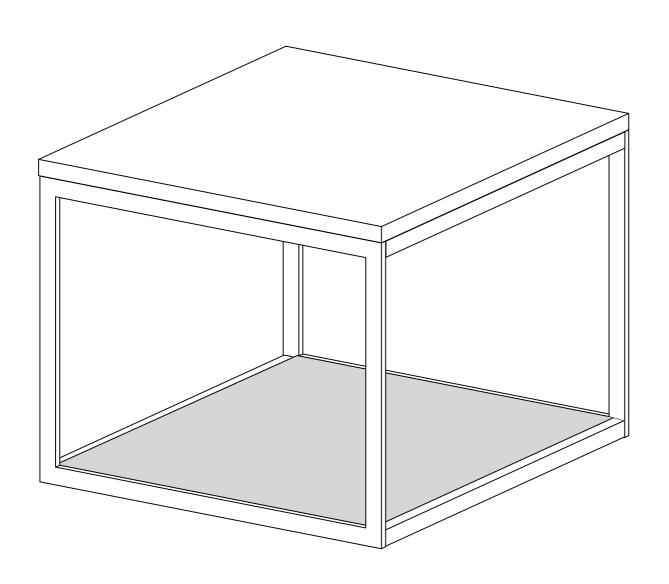


Assembly Instructions

TCHI JW347-02 END TABLE SKU# SKU#23003471



Hardware Pack Location(s):

END TABLE SKU#23003471



Assembly Instructions

TCHI JW347-02 END TABLE SKU#23003471

***Caution: Please read all instructions carefully before starting the assembly process. These parts are cumbersome and heavy. Therefore, two people are recommended in order to prevent personal injury and insure the parts are not damaged during the assembly.

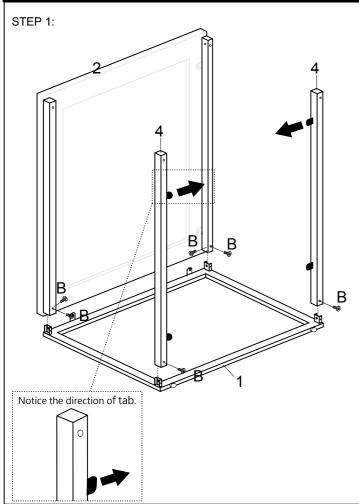
Code	PARTS		Q'TY
1		Frame	2PCS
2		Table Top	1PC
3		Shelf	1PC
4		Connector	2PCS

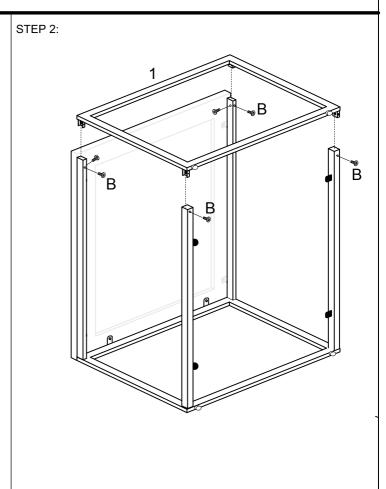
Step	Code	Hardware		Q'TY
	Α	L	Allen key 4X66X25mm	1PC
1	В	(a))mm	Bolt 1/4 x8 x1/2"L	6PCS
2	В	(1)	Bolt 1/4 x8 x1/2"L	6PCS
3	С	4	Screw Ø4.5x20MM	4PCS
4	D	famo	Screw Ø4.5x12MM	4PCS



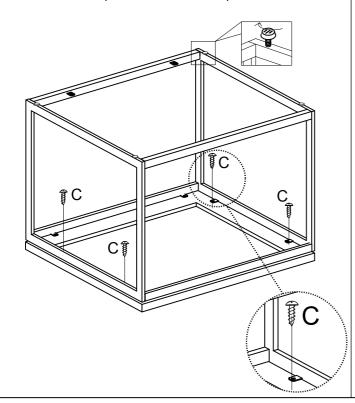
Assembly Instructions

TCHI JW347-02 END TABLE SKU#23003471





STEP 3: The table is turned upside down in this step



Turn the table upright and drop the shelves into the framework Instead of just laying the shelves onto the padded tabs, if you wish to further secure the shelves to the metal framing, remove the pre-attached cushioning pads on tabs and fasten the screws as illustrated.

