

# **ASSEMBLY INSTRUCTION**

PULA: 3770-255 - Round End Table

SKU: 23037701

#### This product is manufactured by PULA for Rooms To Go

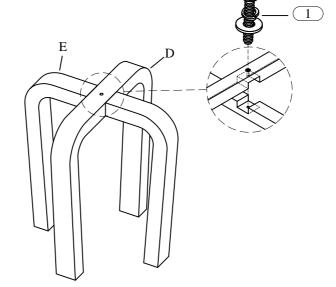
\*\*\* Caution: Please read all instructions carefully before starting the assembly process. These parts are cumbersome and heavy Therefore, two people are recommended in order to prevent personal injury and ensure the parts are not damaged during the assembly \*\*\* Remark: DO NOT fully tighten all bolts until assembly is completed.

Code	PARTS LIST :		
A	Table Top		1Pc
В	Upper Support		1Pc
С	Lower Support		1Pc
D	Table leg <b>(Lower)</b>		1Pc
Е	Table leg (Upper)	J	1Pc

Code	HARDWARE LIST		
1	\$\phi 5/16" x 19*2mm Flat Washer		9Pcs
	\$\phi_5/16\text{" Spring Washer}\$		9Pcs
	φ5/16" x 18 x <b>1-1/2"</b> Allen Head Bolt		9Pcs
2	4mm Allen Key		1Pc

2

# STEP 1



**Hardware Pack Location** (s):

3770-255 - Round End Table , **SKU:** 23037701

# drew& jonathan

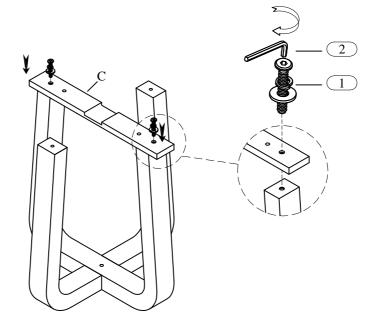
## **ASSEMBLY INSTRUCTION**

**PULA:** 3770-255 - Round End Table **SKU:** 23037701

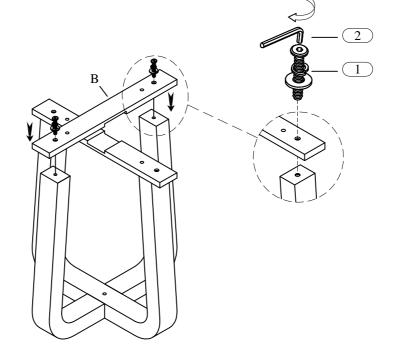
### This product is manufactured by PULA for Rooms To Go

\*\*\* Caution: Please read all instructions carefully before starting the assembly process. These parts are cumbersome and heavy Therefore, two people are recommended in order to prevent personal injury and ensure the parts are not damaged during the assembly \*\*\* Remark: DO NOT fully tighten all bolts until assembly is completed.

#### STEP 2



# STEP 3



# drew& jonathan

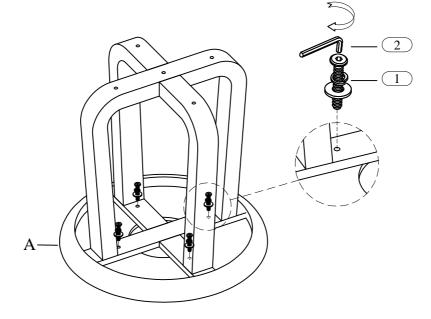
## **ASSEMBLY INSTRUCTION**

**PULA:** 3770-255 - Round End Table **SKU:** 23037701

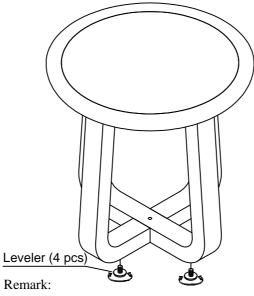
#### This product is manufactured by PULA for **Rooms To Go**

\*\*\* Caution: Please read all instructions carefully before starting the assembly process. These parts are cumbersome and heavy Therefore, two people are recommended in order to prevent personal injury and ensure the parts are not damaged during the assembly \*\*\* Remark: DO NOT fully tighten all bolts until assembly is completed.





# **Complete**



Leveler are pre-installed on the Table leg.