

ASSEMBLY INSTRUCTIONS

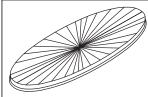
HMVN:2601-3 OVAL SOFA TABLE SKU#23826033

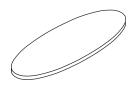
This product is manufactured by HMVN for Rooms To Go

Thank you for purchasing this product. Be sure to check all packing material carefully for small parts which may have come loose inside the carton during shipment. Identify and count all parts and compare with the HARDWARE LIST below.

Caution: Please read all instructions carefully before starting the assembly process. These parts are cumbersome and heavy. Therefore, two people are recommended in order to prevent personal injury and insure the parts are not damaged during the assembly.

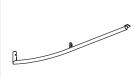
PARTS LIST











A. TABLE TOP - 1PC

B. SHELF PANEL-1 PC

C. BOTTOM SHELF-1 PC D. LEG - 4 PCS

STEP 2:

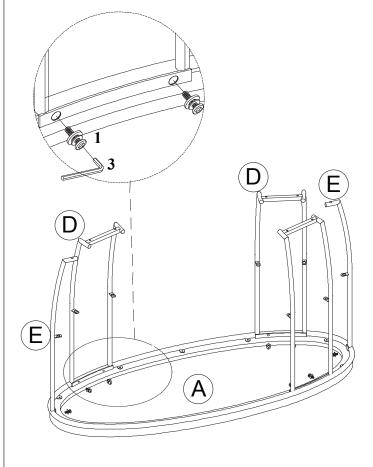
1-2

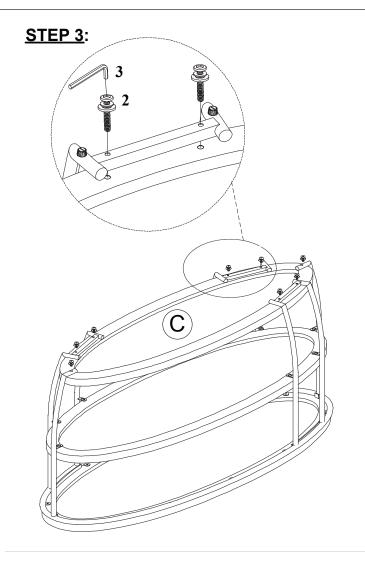
E. LEG - 2 PCS

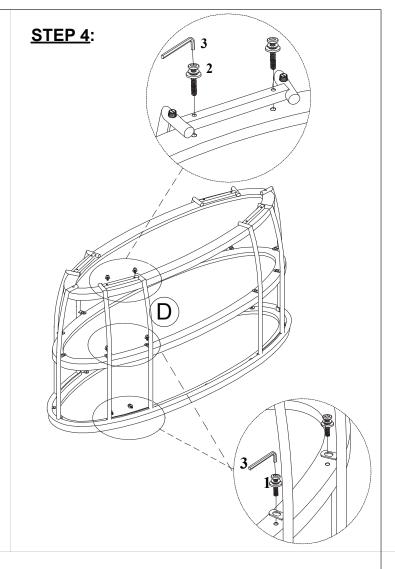
NO.		HARDWARE LIST	Q'TY
1	930)	BOLT 1/4*20*18mm	
		SPRING WASHER 1/4*Ø12*1.5mm	20 PCS
)	FLAT WASHER 1/4*Ø16*2mm	
		BOLT 5/16*18*32mm	
2		SPRING WASHER 5/16*Ø14*1.5mm	10 PCS
		FLAT WASHER 5/16*Ø19*2mm	
3		ALLEN KEY M4	1 PC

Note: Do not tighten all screws & Bolts until the table is fully assembly.

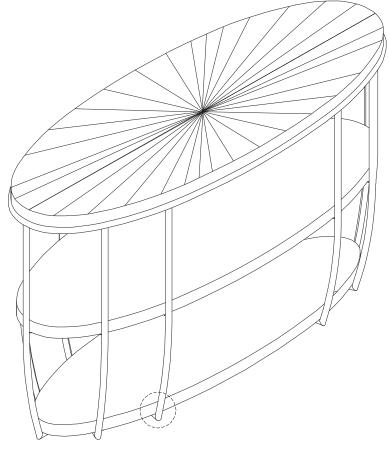
STEP 1:











Adjustable Leveler

