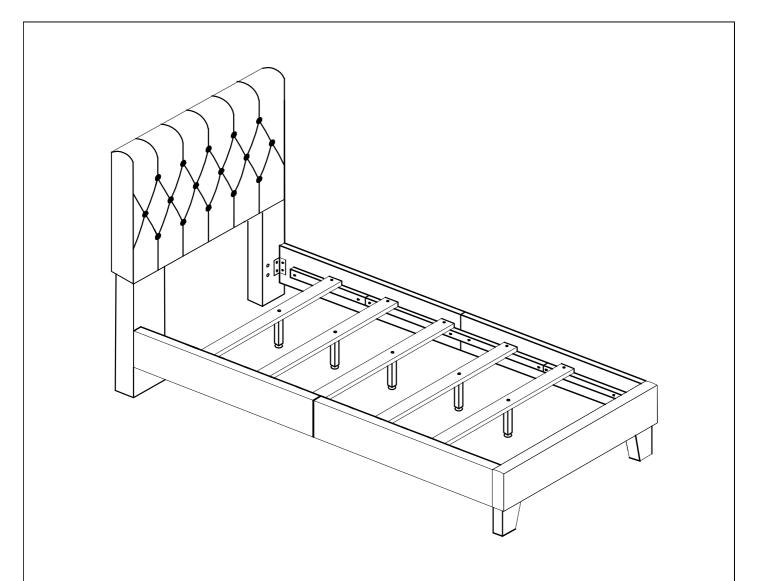




ASSEMBLY INSTRUCTION



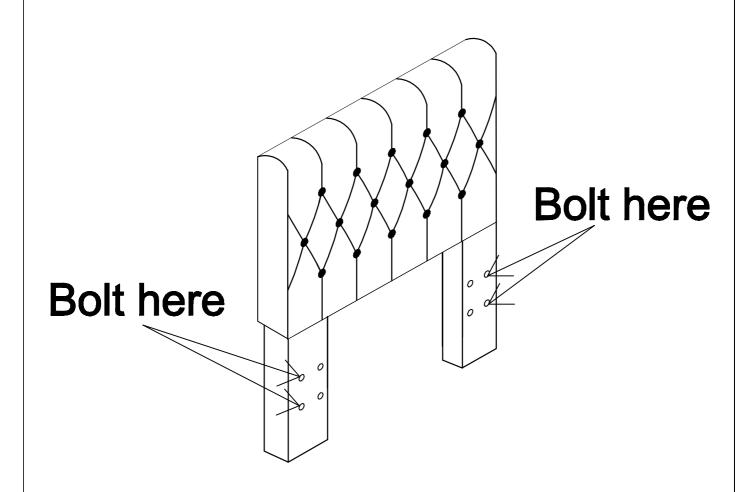
For parts and customer service contact: service@emeraldhome.com

www.emeraldhome.com

ATTENTION:

Head Board legs are interchangable (Right & Left)

Always bolt Bed Rails into outside Headboard Leg holes as shown in illustration.





SKU:B128-8

ASSEMBLY INSTRUCTIONS

Thank you for purchasing this product. Be sure to check all packaging materials carefully for small parts that may have come loose inside the carton during shipment.

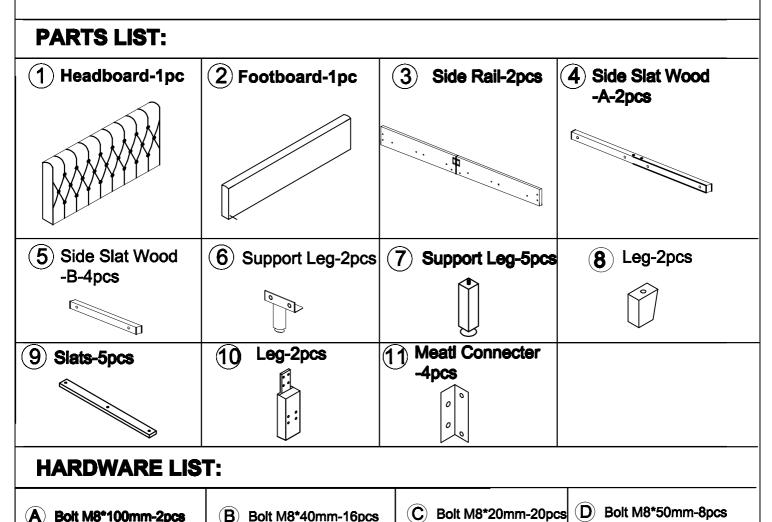
Before you Assemble: Please read all instructions carefully before beginning the assembly process. It is recommended that 2 people work together during assembly to prevent personal injury and to ensure that heavy or cumbersome parts are not damaged during the process.

CAUTION: For your safety, this product requires two people to lift.

(B) Bolt M8*40mm-16pcs

Spring Washer-24pcs

(F)



(a)))))))

Flat Washer-46pcs

(**G**)

Emerald Home Furnishings®

(E) Allen Key-1pc

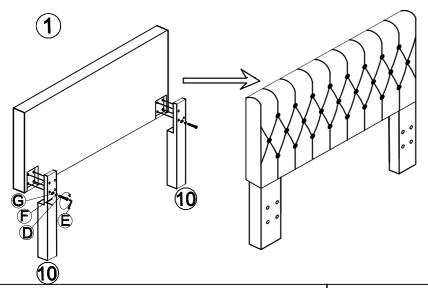
A Bolt M8*100mm-2pcs

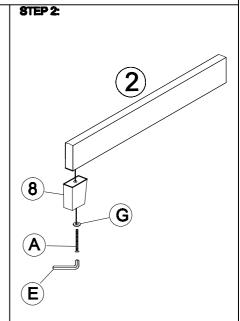
(H) Screw M4*35-10pcs

SKU:B128-8

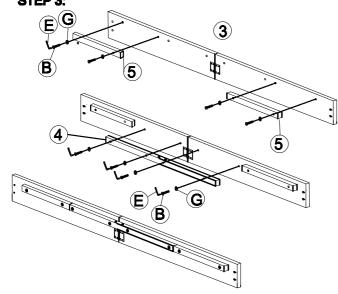
ASSEMBLY INSTRUCTIONS

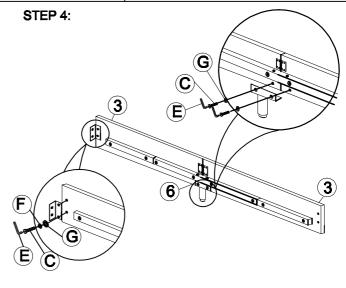




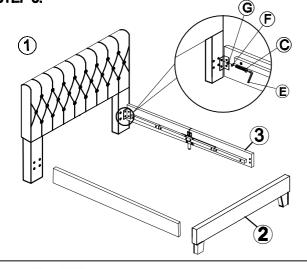


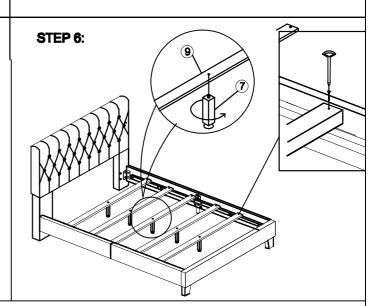
STEP 3:





STEP 5:





Emerald Home Furnishings®

www.emeraldhome.com