ROOMS TO GO Manufactured by HMIS for Rooms To Go

Assembly Instructions

 HMIS 2273-55
 MIRROR
 SKU#: 32222731

 HMIS 2274-55
 MIRROR
 SKU#: 32222743

 HMIS 2275-55
 MIRROR
 SKU#: 32222755

Version 2 - 20240508

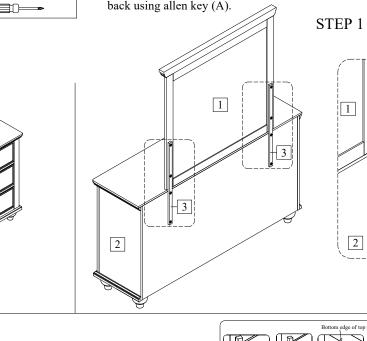
***Caution: Please read all instructions carefully before starting the assembly process. These parts are cumbersome and heavy. Therefore, two people are recommended in order to prevent personal injury and ensure the parts are not damaged during the assembly.

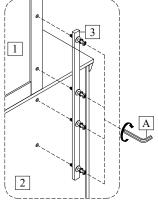
Code	PARTS LIST				
1	Mirror		1Pc		
2	Dresser (Sold separately)		1Pc		
3	Mirror Brackets	4 888	2Pcs		
TOOLS REQUIRED (NOT PROVIDED)					
Description		Skete	Sketch		
Ph	illips screwdriver				

Remark: Anti-tip

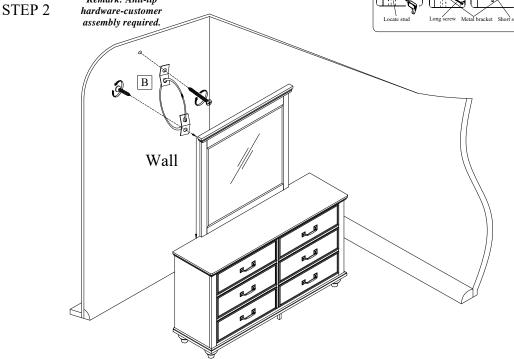
Step	Code	Hardware List		
1	А	Allen Key - 4mm		1Pc
2	В	Furniture Tipping Restraint (Sold separately)		1Set

NOTE: The Mirror support bolts are already pre-installed. Install the Mirror (1) onto the Dresser (2) with Mirror Brackets (3) from the back using allen key (A).





Bottom edge of top panel Drywall brywall brywa



Hardware Pack Location(S): HMIS 2273/2274/2275-55 Mirror, SKU# : 32222731/32222743/32222755

MADE IN VIETNAM