Assembly Instructions

HMIS 5156/5158 - 50 DRESSER SKU# : 32151564/32151588 HMIS 5156/5158 - 55 MIRROR SKU# : 32251566/32251580

***Caution: Please read all instructions carefully before starting the assembly process. These parts are cumbersome and heavy.

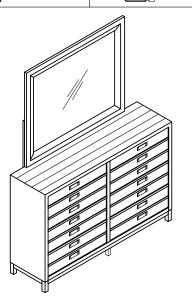
Therefore, two people are recommended in order to prevent personal injury and ensure the parts are not damaged during the assembly.

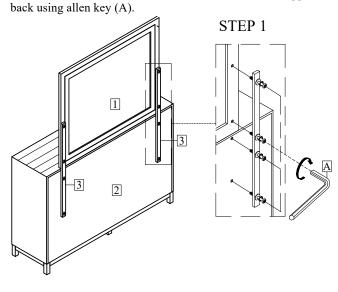
Code	PARTS LIST			
1	Mirror		1Pc	
2	Dresser		1Pc	
3	Mirror support	2 8 8 8 2	2Pcs	

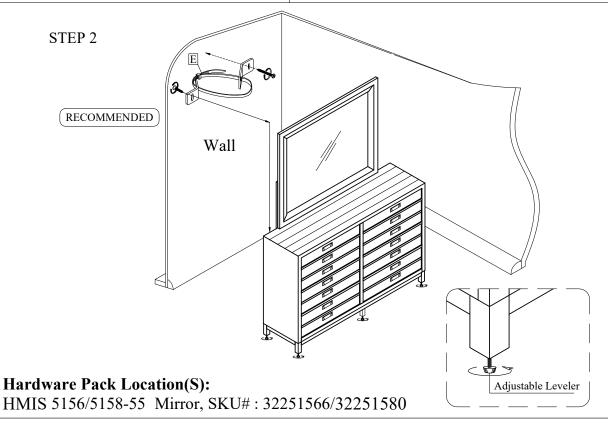
TOOLS REQUIRED (NOT PROVIDED)				
Description	Sketch			
Phillips screwdriver				

Step	Code	Hardware List		
1	A	Allen Key - 4mm		1Pc
2	В	Furniture Tipping Restraint		1Set

NOTE: The Mirror support bolts are already pre-installed. Install the Mirror (1) onto the Dresser (2) with Mirror support (3) from the back using allen key (A).







This product is manufactured by HMIS for

ROOMS TO GO

MADE IN VIETNAM 1 OF 1