

Manufactured for Rooms to Go.

Assembly Instructions

NAJA CTPAT3C 33023867 2386-6 CHEST WHITE LIGHT NAJA BDPAT3CC 33023879 2387-6 CHEST BROWN

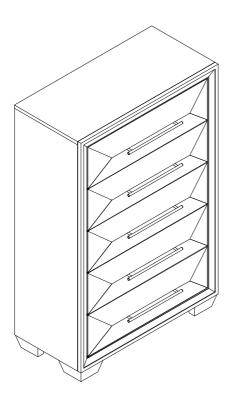
Thank you for purchasing this quality product. Be sure to check all packing material carefully for small parts, which may have come loose inside the carton during shipment. Identify and count all parts and compare with the HARDWARE LIST below.

Caution: Please read instructions thoroughly before unpacking assembly parts.

- 1. We recommend that you should assemble this product with the assistance of another person; this will make assembly easier, and will help to eliminate damage to the product or injury to persons during assembly.
- 2. Please do not over tighten screws or bolts until the assembly is completed.
- 3. Please put all parts on a non abrasive floor before assembly, and follow the assembly steps to assemble your newly purchased product correctly and efficiently.

NO.	HARDWARE LIST		Q'TY
1	Ţ	Furniture tipping restraint	1

Step 1



Assembly completed

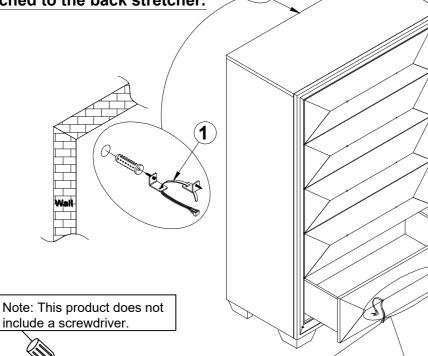
Made in VietNam

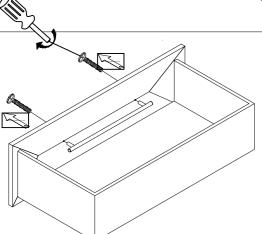


Assembly Instructions

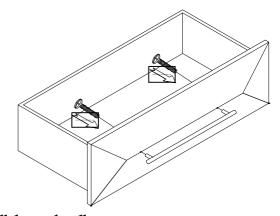
NAJA CTPAT3C 33023867 2386-6 CHEST WHITE LIGHT **NAJABDPAT3CC** 33023879 2387-6 CHEST BROWN

Step 2

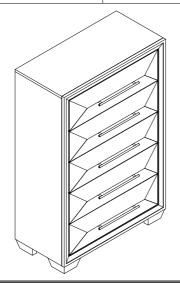




#1 - The handle need to disassemble from the inside of drawer to the outside where are located property after unpacking



#2 - install drawer handle.



Assembly completed

Made in VietNam