

## Assembly Instructions for

BFGP 3920-130N 9 DRAWER DRESSER SKU# 33139204

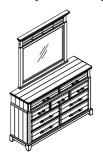
BFGP 3920-140 MIRROR WITH HARDWARE TO ATTACH TO DRESSER SKU# 32239205

Manufactured for Rooms To Go. BFGP 3921-130 9 DRAWER DRESSER-WHT SKU# 32139215

BFGP 3921-140 MIRROR 47 3/4 X3 X39 W HDWE TO ATTACH SKU# 32239217

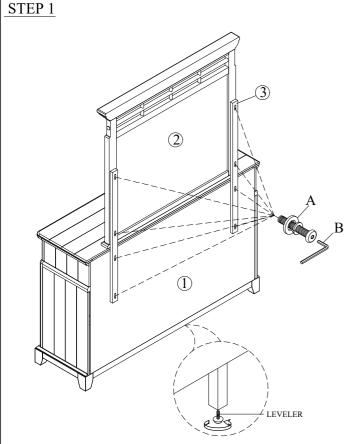
Thank you for purchasing this quality product. Be sure to check all packing material carefully for small parts, which may have come loose inside the carton during shipment. Identify and count all parts and compare with the HARDWARE LIST below.

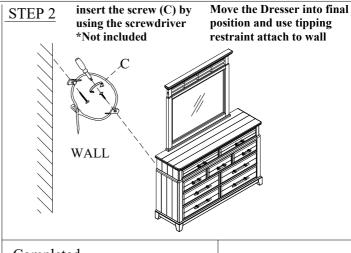
- 1. We recommend that you should assemble this product with the assistance of another person; this will make assembly easier, and will help to eliminate damage to the product or injury to persons during assembly.
- 2. Please do not over tighten screws or bolts until the assembly is completed.
- 3. Please put all parts on a non abrasive floor before assembly, and follow the assembly steps to assemble your newly purchased product correctly and efficiently.

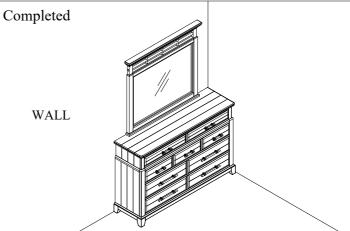


	HARDWARE LISTS				
NO.	OUTLOOK	SIZE	Q'TY		
A	0.000	JCBC Bolt 1/4"*30*1-1/2"	8PCS		
		Lock washer 1/4"	8PCS		
		Flat washer 1/4"x19mm*1mm	8PCS		
В		Allen key 4mm	1PC		
С	9	Tipping restraint (not included screwdriver)	1SET		

	PART LISTS				
NO.	Sketch	Description	Q'TY		
1		DRESSER	1PC		
2		MIRROR	1PC		
3		MIRROR SUPPORTS	2PCS		







**Hardware Pack Location(s):** 

3920-140 MIRROR WITH HARDWARE TO ATTACH TO DRESSER 3921-140 MIRROR 47 3/4 X3 X39 W HDWE TO ATTACH SKU# 32239205 SKU# 32239217