### **ASSEMBLY INSTRUCTION**

 PULA:
 3380-150
 Queen Panel Headboard /Footboard
 SKU: 33333802

 PULA:
 3380-151
 Queen/King Posts
 SKU: 33033806

 PULA:
 3380-152
 Queen/King Canopy Rails
 SKU: 33933804

 PULA:
 3380-154
 Queen Canopy
 SKU: 33733800

#### This product is manufactured by PULA for Rooms To Go

\*\*\* Caution: Please read all instructions carefully before starting the assembly process. These parts are cumbersome and heavy Therefore, two people are recommended in order to prevent personal injury and ensure the parts are not damaged during the assembly \*\*\* Remark: DO NOT fully tighten all bolts until assembly is completed.

Code	PARTS LIST OF 3380-150		
A	Headboard Panel		1Pc
В	Headboard Bottom Rail		1Pc
С	Footboard Panel		1Pc
D	Slats		5Pcs
Е	Long Support Leg	-	5Pcs
F	Short Support Leg	<b>—</b>	5Pcs

Code	HARDWARE LISTOF 3380-150 SKU:33333802			333802
1		4mm Allen Key 1Pc		1Pc
2	<b>⊕</b>	#8 x 1" Wood Screw		10Pcs
Tool Required (not provided)				
		Phillip Screwdriver		

Code	PARTS LIST OF 3380-151		
G	Headboard Posts Right		1Pc
Н	Headboard Posts Left		1Pc
I	Footboard Posts Right		1Pc
J	Footboard Posts Left		1Pc

Code	PARTS LIST OF 3380-152		
K	Side Rails		2Pcs

Code	PARTS LIST OF 3380-154		
L	Long Canopy		2Pcs
M	Short Canopy		2Pcs
N	Metal Cap	60	4Pcs

Code	HARDWARE LIST OF 3380-154 SKU:33733800		
1	4mm Allen Key		1Pc
3	Ø1/4" x 20 x <b>3/4"</b> Allen Head Bolt		12Pcs

### **Hardware Pack Location**(s):

3380-150 Queen Panel Headboard /Footboard 3380-154 Queen Canopy

**, SKU:** 33333802 **, SKU:** 33733800

### **ASSEMBLY INSTRUCTION**

 PULA:
 3380-150
 Queen Panel Headboard /Footboard
 SKU: 33333802

 PULA:
 3380-151
 Queen/King Posts
 SKU: 33033806

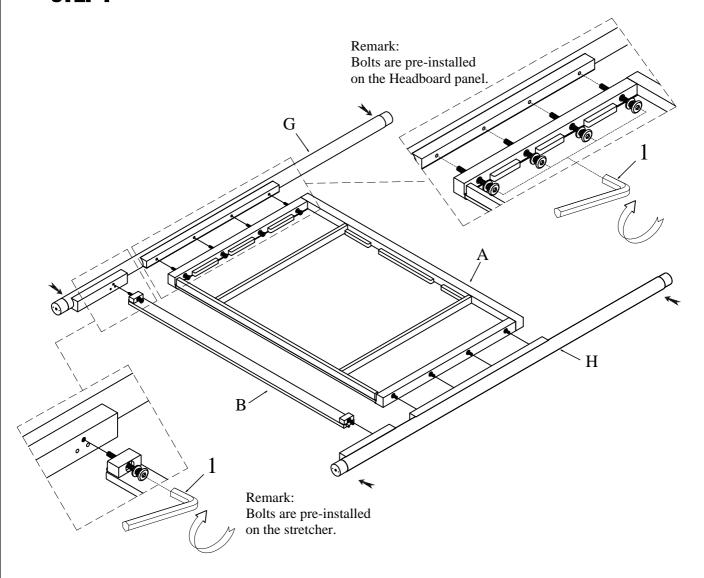
 PULA:
 3380-152
 Queen/King Canopy Rails
 SKU: 33933804

 PULA:
 3380-154
 Queen Canopy
 SKU: 33733800

#### This product is manufactured by PULA for **Rooms To Go**

\*\*\* Caution: Please read all instructions carefully before starting the assembly process. These parts are cumbersome and heavy Therefore, two people are recommended in order to prevent personal injury and ensure the parts are not damaged during the assembly \*\*\* Remark: DO NOT fully tighten all bolts until assembly is completed.

### STEP 1



### **ASSEMBLY INSTRUCTION**

 PULA:
 3380-150
 Queen Panel Headboard /Footboard
 SKU: 33333802

 PULA:
 3380-151
 Queen/King Posts
 SKU: 33033806

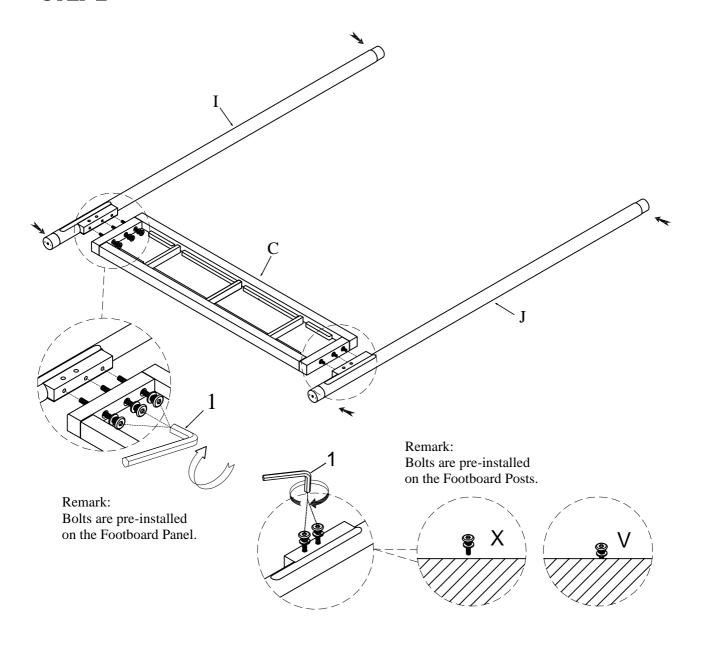
 PULA:
 3380-152
 Queen/King Canopy Rails
 SKU: 33933804

 PULA:
 3380-154
 Queen Canopy
 SKU: 33733800

#### This product is manufactured by PULA for Rooms To Go

\*\*\* Caution: Please read all instructions carefully before starting the assembly process. These parts are cumbersome and heavy Therefore, two people are recommended in order to prevent personal injury and ensure the parts are not damaged during the assembly \*\*\* Remark: DO NOT fully tighten all bolts until assembly is completed.

### STEP 2



### **ASSEMBLY INSTRUCTION**

 PULA:
 3380-150
 Queen Panel Headboard /Footboard
 SKU: 33333802

 PULA:
 3380-151
 Queen/King Posts
 SKU: 33033806

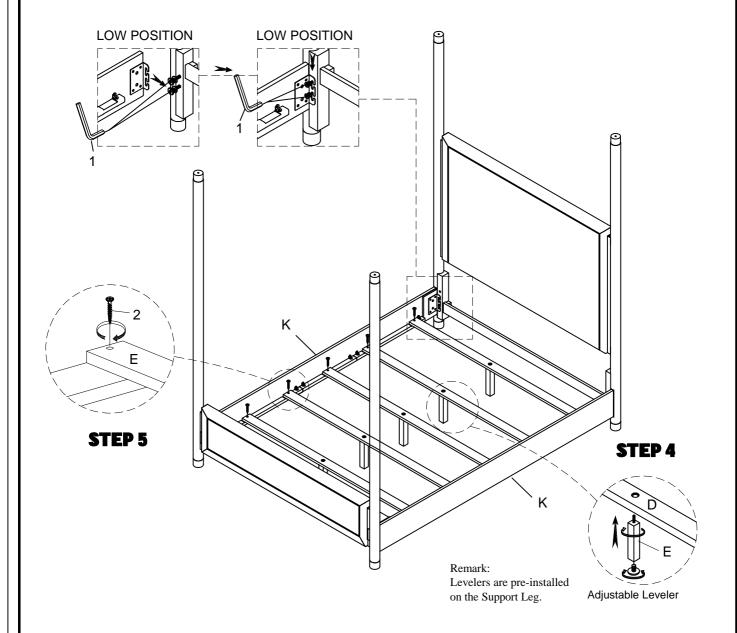
 PULA:
 3380-152
 Queen/King Canopy Rails
 SKU: 33933804

 PULA:
 3380-154
 Queen Canopy
 SKU: 33733800

### This product is manufactured by PULA for Rooms To Go

\*\*\* Caution: Please read all instructions carefully before starting the assembly process. These parts are cumbersome and heavy Therefore, two people are recommended in order to prevent personal injury and ensure the parts are not damaged during the assembly \*\*\* Remark: DO NOT fully tighten all bolts until assembly is completed.

### **STEP 3** OPTION 1: (Use long support leg)



### **ASSEMBLY INSTRUCTION**

 PULA:
 3380-150
 Queen Panel Headboard /Footboard
 SKU: 33333802

 PULA:
 3380-151
 Queen/King Posts
 SKU: 33033806

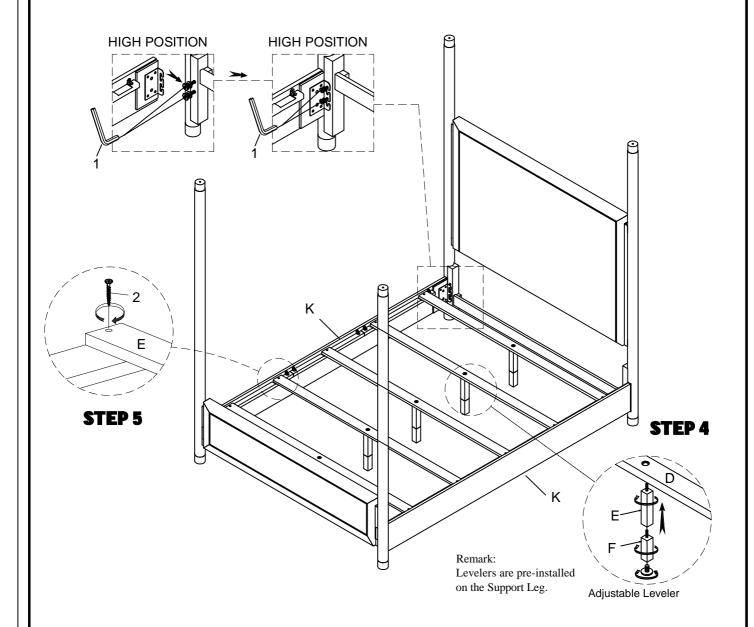
 PULA:
 3380-152
 Queen/King Canopy Rails
 SKU: 33933804

 PULA:
 3380-154
 Queen Canopy
 SKU: 33733800

#### This product is manufactured by PULA for Rooms To Go

\*\*\* Caution: Please read all instructions carefully before starting the assembly process. These parts are cumbersome and heavy Therefore, two people are recommended in order to prevent personal injury and ensure the parts are not damaged during the assembly \*\*\* Remark: DO NOT fully tighten all bolts until assembly is completed.

**STEP 3** OPTION 2: Rotate the side rail 180 degrees to use Option 2 (Use long support leg and short support leg)



### **ASSEMBLY INSTRUCTION**

 PULA:
 3380-150
 Queen Panel Headboard /Footboard
 SKU: 33333802

 PULA:
 3380-151
 Queen/King Posts
 SKU: 33033806

 PULA:
 3380-152
 Queen/King Canopy Rails
 SKU: 33933804

 PULA:
 3380-154
 Queen Canopy
 SKU: 33733800

### This product is manufactured by PULA for Rooms To Go

\*\*\* Caution: Please read all instructions carefully before starting the assembly process. These parts are cumbersome and heavy Therefore, two people are recommended in order to prevent personal injury and ensure the parts are not damaged during the assembly \*\*\* Remark: DO NOT fully tighten all bolts until assembly is completed.

