/ 7454

MODEL: 7450 / 7452

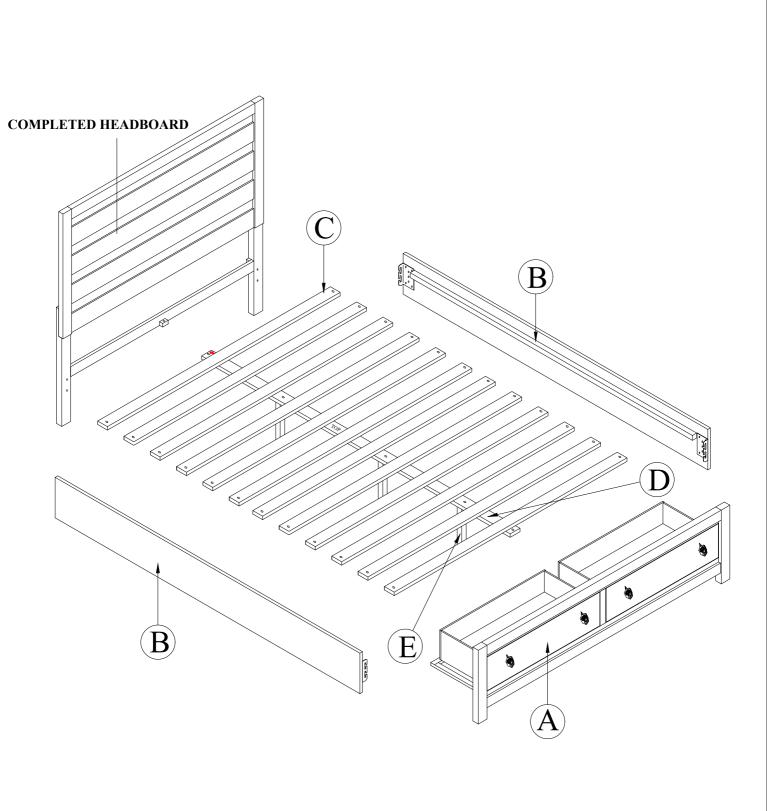


ASSEMBLY INSTRUCTIONS

QN PNL HDBD / STRG FTB / RVS RAIL 7450 / 7452 / 7454 - 140 / 182 / 142 SKU # 32374504 / 32374528 / 32374542 / 33774503 / 33774527 / 33774541 / 32974506 / 32974520 / 32974544

Thank you for purchasing this quality product. Be sure to check all packing material carefully for small parts. Which may have come loose inside the carton during shipment. Identify and count all parts and compare with the hardware list below:

	No.	Picture	Description	Dimension	Qty
Hardware List	1		JCBB (M8) with washer	8 x P1.25 x 20mm	8 Pcs
	2		JCBB (M8) with washer	8 x P1.25 x 40mm	2 Pcs
	3	#	C.S.K Screw (M4)	4 x 32mm	24 Pcs
	4		Allen Wrench (M5)	5 x 65mm	1 Pc
	5		Screw Driver (*)		1 Pc
	No.	Description			Qty
Parts List	A	Footboard Storage			1 Pc
	В	Side Rail			2 Pcs
	C	Wooden Slat			12 Pcs
	D	Center Rail			1 Pc
	Е	Wooden Slat Support			3 Pcs
Notes:	(*) The manufacturer does NOT provided Item 5.				



PARTS DETAILS

NOTE :

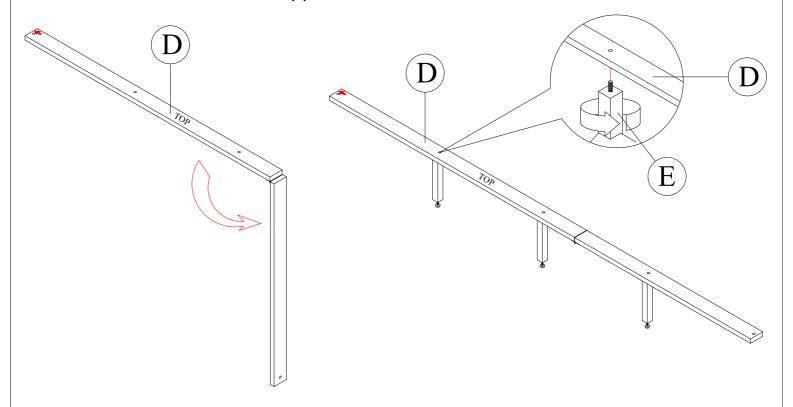
STEP 1

Assembly step

Flip up the center rail as shown

STEP 2

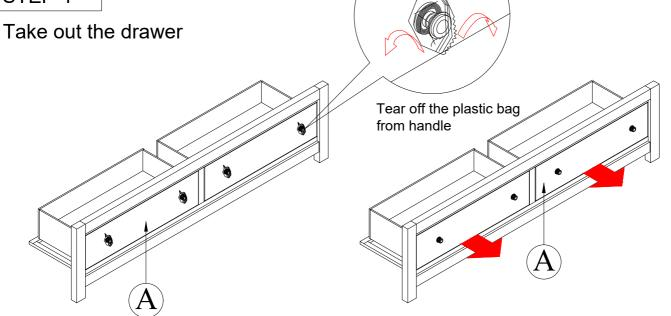
To assemble wooden slat support to center rail





Tear off plastic bag from handle

STEP 4



NOTE:

