

MODEL# 1497Y/1597Y FULL STEP BUNK BED ASSEMBLY INSTRUCTION

Size of mattress and Foundation

Full size bed is designed to use a mattress (74"-75"long*52 1/2"-53 1/2"wide) for upper Bunk and (75 1/2"-76"long*52 1/2"-53 1/2"wide) for lower Bunk. Ensure thickness of mattress and foundation combined on upper Bunk does not exceed 10".

The total thickness on Lower Bunk must be between 9 1/4" to 11".

Note: There must be at least 5" from mattress sleeping surface to top edge of guardrail.

Replacement Parts

Replacement parts, including additional guardrails, can be obtained from any of Room To Go Furniture dealers.

Safety Warnings

- 1. Follow the information on the warnings appearing on the upper bunk end on the carton. Do not remove warning label from bed.
- 2. Always use recommended size of mattress or mattress support or both to help prevent the likelihood of entrapment or falls.
- 3. Surface of mattress must be at least 5 inch below the upper edge of guardrails.
- 4.Do not allow children under 6 years of age to use in the upper bunk.
- 5. Prohibit more than one person on upper bunk.
- 6.Periodically check and ensure that the guard rail, ladder and other components are in their proper position, free from damage and that all connectors are tight.
- 7.Do not allow horseplay on or under the bed and prohibit jumping on the bed.
- 8. Always use the ladder for entering and leaving the upper bunk.
- 9.Do not use substitute parts. Contact manufacturer or dealer for replacement parts.
- 10.Use of a night light may provide added safety precaution for a child using the upper bunk.
- 11. Always use guardrails on both long sides of the upper bunk.
- 12. The use of water or sleep flotation mattress is prohibited.
- 13. Keep these instructions for future reference.
- 14. <u>Strangulation hazard</u> Never attach or hang items to any part of bunk bed that are not designed for use with the bed; for example ,but not limited to hooks, belts and jump ropes.

VENDOR: GLOB

Page 2/11

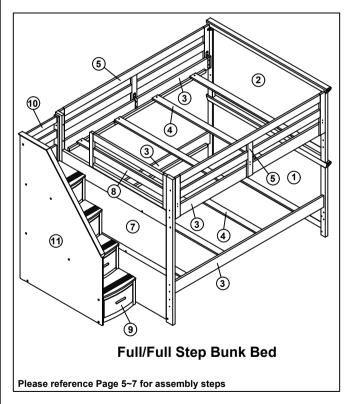


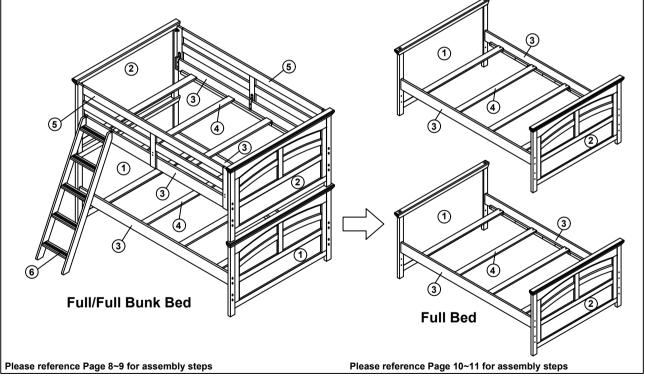
FINISH:CHERRY FINISH:GRA					
STYLE	SKU	DESCRIPTION	CARTON	STYLE	SKU
1497Y	3861497P	FULL / FULL BUNK	QTY	1597Y	3781498P
1497-46F	36414972	FULL END PANELS	2	1597-46F	36414984
1497-41	36914972	6 PIECE RAILS	1	1597-41	36914984
1497-48F	37314971	8 FULL SLATS	1	1597-48F	37314971
1497-49	36814970	LADDER	1	1597-49	36814982

FINISH:C	FIN	ISH:GRAY			
STYLE	SKU	DESCRIPTION	CARTON	STYLE	SKU
1497Y	3881497P	FULL / FULL STEP BUNK	QTY	1597Y	3801498P
1497-43F	36614976	FULL STEP END PANELS	1	1597-43F	36614988
1497-44	36714978	STEPS	1	1597-44	36714980
1497-46F	36414972	FULL END PANELS	1	1597-46F	36414984
1497-41	36914972	6 PIECE RAILS	1	1597-41	36914984
1497-48F	37314971	8 FULL SLATS	1	1597-48F	37314971

Thank you for purchasing this product from us. We want your whole experience to be enjoyable, and that includes unpacking an assembling your item.

For your convenience, we've taken care to make these instructions as easy to follow as possible, however, if due to the technical nature of some items you're not absolutely sure, please consult a specialist to avoid breakages or incorrect assembly. Follow step by step instructions carefully and you'll be getting the most from your purchase in no time.





DO NOT TIGHTEN BOLTS UNTIL COMPLETELY ASSEMBLED.

VENDOR: GLOB

Page 3/11



FINISH:CHERRY FINISH:GRA						
STYLE	SKU	DESCRIPTION	CARTON	STYLE	SKU	
1497Y	3861497P	FULL / FULL BUNK	QTY	1597Y	3781498P	
1497-46F	36414972	FULL END PANELS	2	1597-46F	36414984	
1497-41	36914972	6 PIECE RAILS	1	1597-41	36914984	
1497-48F	37314971	8 FULL SLATS	1	1597-48F	37314971	
1497-49	36814970	LADDER	1	1597-49	36814982	

FINISH:C	FINISH:CHERRY FINISH:GRAY							
STYLE	SKU	DESCRIPTION	CARTON	STYLE	SKU			
1497Y	3881497P	FULL / FULL STEP BUNK	QTY	1597Y	3801498P			
1497-43F	36614976	FULL STEP END PANELS	1	1597-43F	36614988			
1497-44	36714978	STEPS	1	1597-44	36714980			
1497-46F	36414972	FULL END PANELS	1	1597-46F	36414984			
1497-41	36914972	6 PIECE RAILS	1	1597-41	36914984			
1497-48F	37314971	8 FULL SLATS	1	1597-48F	37314971			

PART LIST:

	LIST :			
PARTS NO.	PARTS DESCRIPTION	PARTS PHOTO	QTY FOR	QTY FOR STEP BUNK BED
1	END PANELS(LOWER)		2	1
2	END PANELS(UPPER)		2	1
3	SIDE RAILS		4	4
4	SLATS		2 sets (8 pcs)	2 sets (8 pcs)
(5)	GUARD RAILS		2	2
6	LADDER		1	x

DADTO	BARTO			
PARTS NO.	PARTS DESCRIPTION	PARTS PHOTO	QTY FOR BUNK BED	QTY FOR STEP BUNK BED
7	STEP-END END PANEL		х	1
8	STEPS - SIDE FENCE		x	1
9	STEPS		x	1
10	STEPS - BACK FENCE		x	1
11)	STEPS - HAND RAIL PANEL		х	1

VENDOR: GLOB

Page 4/11



FINISH:CHERRY FINISH:GRAY						FINISH:	CHERRY
STYLE	SKU	DESCRIPTION	CARTON	STYLE	SKU	STYLE	SKU
1497Y	3861497P	FULL / FULL BUNK	QTY	1597Y	3781498P	1497Y	3881497
1497-46F	36414972	FULL END PANELS	2	1597-46F	36414984	1497-43F	3661497
1497-41	36914972	6 PIECE RAILS	1	1597-41	36914984	1497-44	3671497
1497-48F	37314971	8 FULL SLATS	1	1597-48F	37314971	1497-46F	3641497
1497-49	36814970	LADDER	1	1597-49	36814982	1497-41	3691497

FINISH:CHERRY FINISH:GRAY							
STYLE	SKU	DESCRIPTION	CARTON	STYLE	SKU		
1497Y	3881497P	FULL / FULL STEP BUNK	QTY	1597Y	3801498P		
1497-43F	36614976	FULL STEP END PANELS	1	1597-43F	36614988		
1497-44	36714978	STEPS	1	1597-44	36714980		
1497-46F	36414972	FULL END PANELS	1	1597-46F	36414984		
1497-41	36914972	6 PIECE RAILS	1	1597-41	36914984		
1497-48F	37314971	8 FULL SLATS	1	1597-48F	37314971		

HARDWARE LIST:

	AAVII	LIGI .						
STEP NO.	PART NO.	PART	DESCRIPTION	SIZE	QTY			
	J		Allen Key	M4	1 pc			
1	Α		Bolt	1/4"x18 x 2 3/8"	8 pcs			
2	G	()	Screw	5/32"x 1 3/8 "	8 pcs			
3	Α		Bolt	1/4"x18 x 2 3/8"	8 pcs			
4	В		L Metal Panel	7"x7/8"x1"	6 pcs			
4	С		Bolt	1/4"x18 x 9/16"	12 pcs			
4	D		T Nut	Ø10 x 1/4" x 9/16"	12 pcs			
4	М	0	Washer	5/16"x13/32"x3/4"x1/21"	12 pcs			
5	С		Bolt	1/4"x18 x 9/16"	4 pcs			
5	Н		Screw	5/32"x 5/8 "	12 pcs			
6	G	D	Screw	5/32"x 1 3/8 "	8 pcs			
LIADDIA	HARDWARE BACK LOCATIONS CRIFCE BALLS							

HARDWARE PAC	K LOCATIONS:6 PIECE RAILS
1497/1597-41	SKU:36914972 / 36914984

STEP NO.	PART NO.	PART	DESCRIPTION	SIZE	QTY
	J		Allen Key	M4	1 pc
7	Α		Bolt	1/4"x18 x 2 3/8"	2 pcs
7	E		Pin	Ø12 x 4 3/8"	1 pcs
8	ı		Bolt	1/4"x18 x 2"	5 pcs
9	L		Bolt	1/4"x18 x 1 1/8"	1 pc
10	D		T Nut	Ø10 x 1/4" x 9/16"	1 pc
10	L		Bolt	1/4"x18 x 1 1/8"	8 pcs
11	К	&	L Metal Panel	3/4"X5/8"X13/16"	2 pcs
11	н	•	Screw	5/32"x 5/8 "	4 pcs

HARDWARE PACK LOCATIONS:FULL STEP END PANELS 1497/1597-43F SKU:36614976 / 36614988

STEP NO.	PART NO.	PART	DESCRIPTION	SIZE	QTY
	J		Allen Key	M4	1 pc
3A	F		Bolt	1/4"x18x 2 3/4" x Ø26	2 pcs
7A	E		Pin	Ø12 x 4 3/8"	2 pcs

HARDWARE PACK LOCATIONS:FULL END PANEL
1497/1597-46F SKU:36414972 / 36414984

STEP NO.	PART NO.	PART	DESCRIPTION	SIZE	QTY
8A	Н		Screw	5/32"x 5/8 "	2 pcs

HARDWARE PACK LOCATIONS:LADDER 1497/1597-49 SKU:36814970 / 36814982

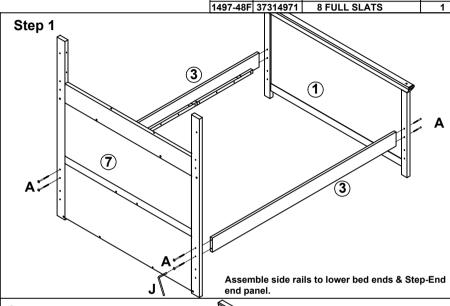
ASSEMBLY INSTRUCTION FINISH:CHERRY

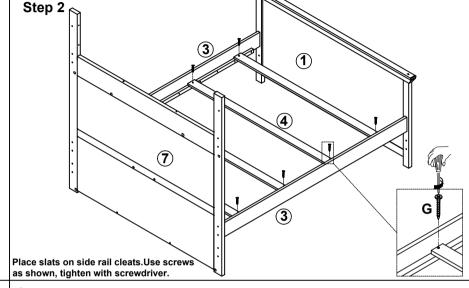
FINISH:GRAY CARTON STYLE STYLE SKU DESCRIPTION SKU 1497Y 3881497P FULL / FULL STEP BUNK QTY 1597Y 3801498P 1497-43F 36614976 FULL STEP END PANELS 1597-43F 36614988 1497-44 36714978 1597-44 36714980 **STEPS** 1497-46F 36414972 FULL END PANELS 1597-46F 36414984 1 1497-41 36914972 6 PIECE RAILS 1597-41 36914984 1597-48F 37314971

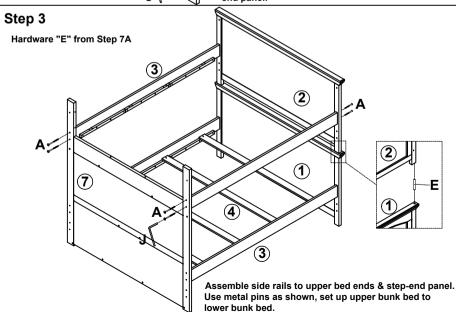
VENDOR: GLOB

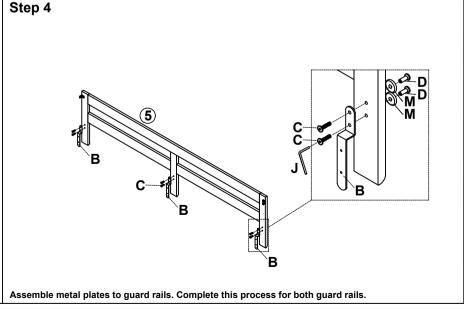
Page 5/11

For Full / Full Step Bunk Bed







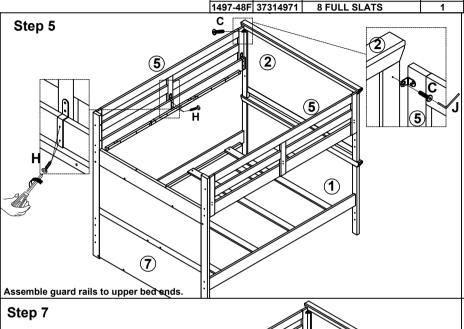


ASSEMBLY INSTRUCTION FINISH:CHERRY

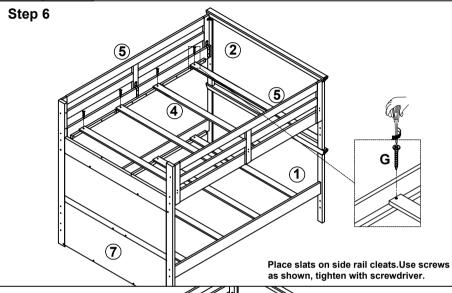
FINISH:GRAY CARTON STYLE STYLE SKU DESCRIPTION SKU 1497Y 3881497P FULL / FULL STEP BUNK QTY 1597Y 3801498P 1497-43F 36614976 FULL STEP END PANELS 1597-43F 36614988 1497-44 36714978 STEPS 1597-44 36714980 1497-46F 36414972 FULL END PANELS 1597-46F 36414984 1 1497-41 36914972 6 PIECE RAILS 1597-41 36914984 1 1597-48F 37314971

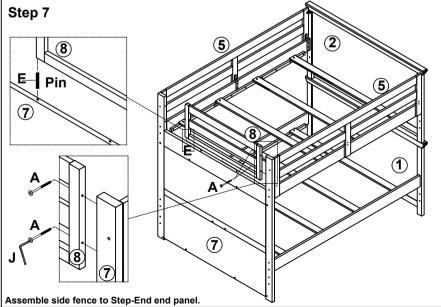
VENDOR: GLOB Page 6/11

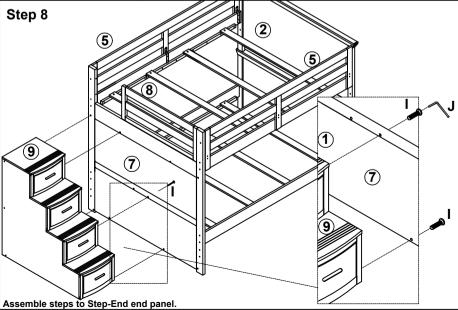
For Full / Full Step Bunk Bed



OMS TO GOD



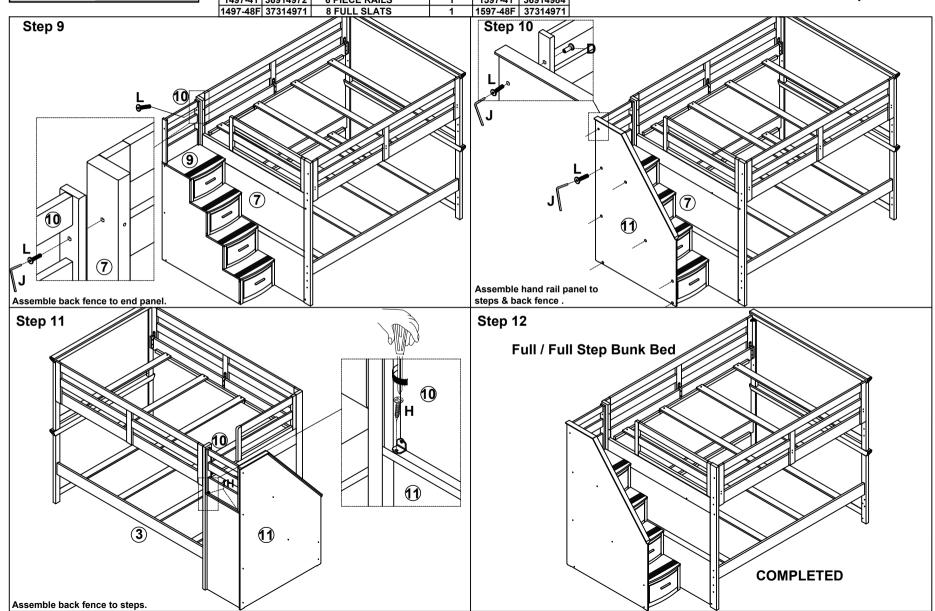






FINISH:CHERRY FINISH:GRAY					
STYLE	SKU	DESCRIPTION	CARTON	STYLE	SKU
1497Y	3881497P	FULL / FULL STEP BUNK	QTY	1597Y	3801498P
1497-43F	36614976	FULL STEP END PANELS	1	1597-43F	36614988
1497-44	36714978	STEPS	1	1597-44	36714980
1497-46F	36414972	FULL END PANELS	1	1597-46F	36414984
1497-41	36914972	6 PIECE RAILS	1	1597-41	36914984
1/97_/8F	3731/1971	8 FIII I SLATS	1	1597-/18F	3731/1971

For Full / Full Step Bunk Bed





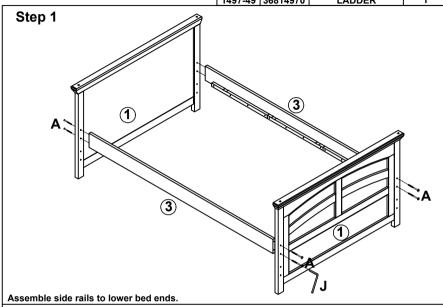
ASSEMBLY INSTRUCTION FINISH: CHERRY

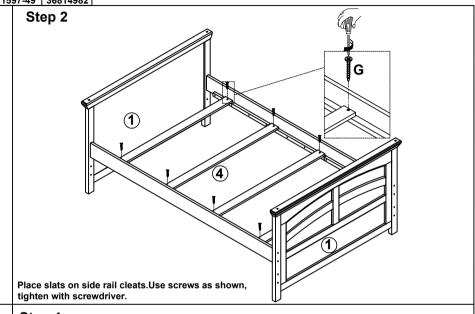
FINISH:GRAY CARTON STYLE STYLE SKU DESCRIPTION SKU QTY 1497Y | 3861497P | FULL / FULL BUNK 1597Y 3781498P 1497-46F 36414972 FULL END PANELS 1597-46F 36414984 1497-41 36914972 6 PIECE RAILS 1597-41 36914984 8 FULL SLATS 1597-48F 37314971 1597-49 36814982 1497-48F 37314971 1497-49 36814970 LADDER

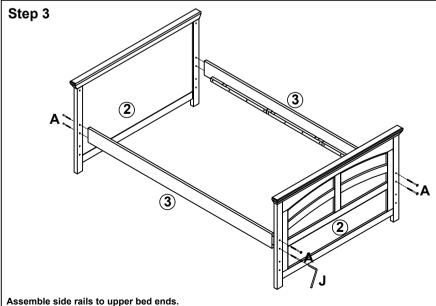
VENDOR: GLOB

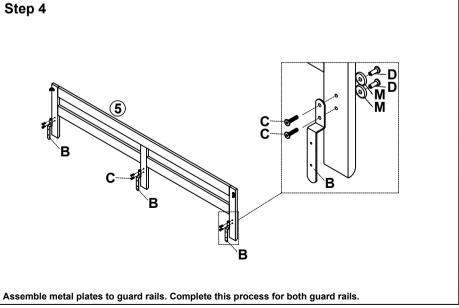
Page 8/11

For Full / Full Bunk Bed











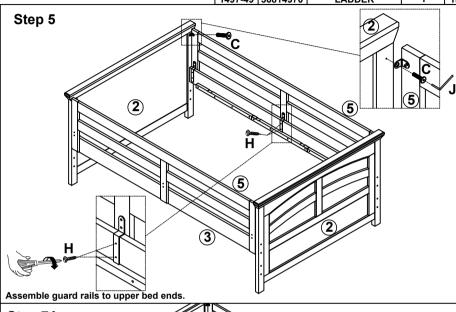
ASSEMBLY INSTRUCTION FINISH:CHERRY

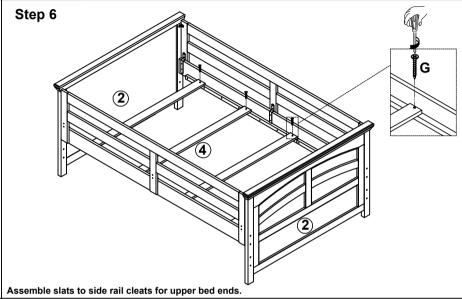
FINISH:GRAY CARTON STYLE STYLE SKU DESCRIPTION SKU QTY 1497Y 3861497P FULL / FULL BUNK 1597Y 3781498P 1497-46F 36414972 FULL END PANELS 1597-46F 36414984 1497-41 36914972 6 PIECE RAILS 1597-41 36914984 8 FULL SLATS 1597-48F 37314971 1597-49 36814982 1497-48F 37314971 1497-49 36814970 LADDER

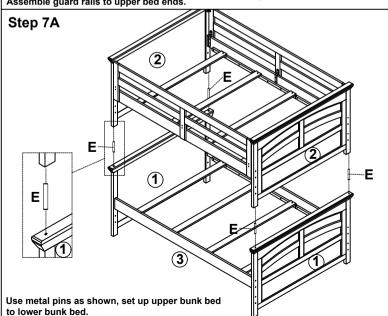
VENDOR: GLOB

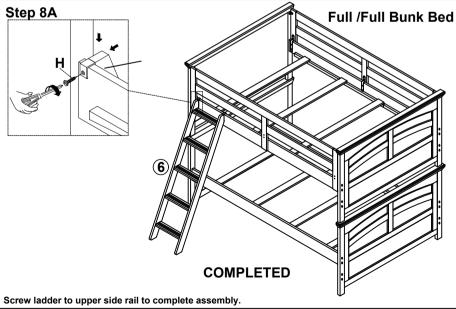
Page 9/11

For Full / Full Bunk Bed











1497Y | 3861497P | FULL / FULL BUNK

DESCRIPTION

VENDOR: GLOB

FINISH:GRAY

1597Y 3781498P

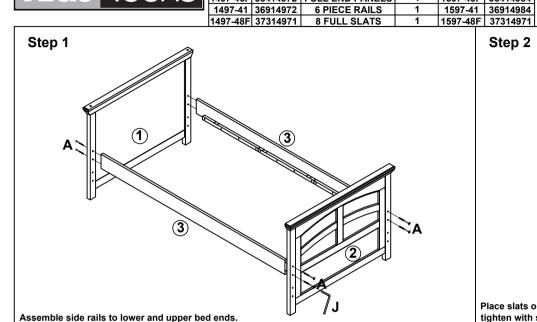
1597-46F 36414984

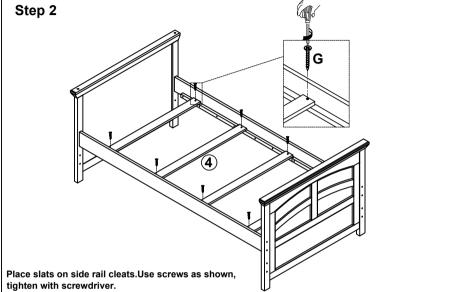
SKU

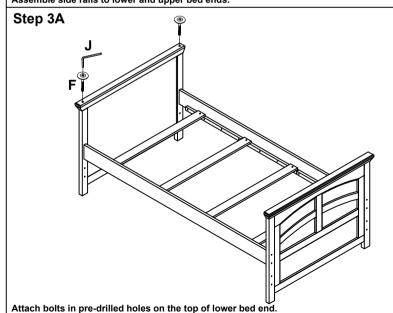
CARTON STYLE

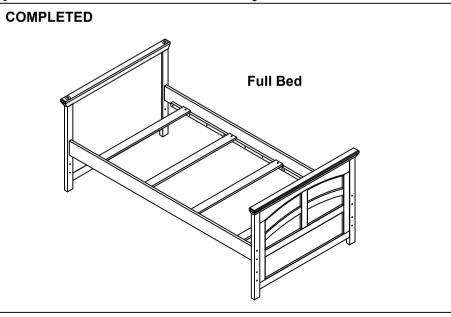
Page 10/11

For Full Bed











FINISH:0	CHERRY	FINISH:GRAY			
STYLE	SKU	DESCRIPTION	CARTON	STYLE	SKU
1497Y	3861497P	FULL / FULL BUNK	QTY	1597Y	3781498P
1497-46F	36414972	FULL END PANELS	2	1597-46F	36414984
1497-41	36914972	6 PIECE RAILS	1	1597-41	36914984
1497-48F	37314971	8 FULL SLATS	1	1597-48F	37314971
1497-49	36814970	LADDER	1	1597-49	36814982

VENDOR: GLOB

FINISH:CHERRY FINISH:GRAY

Page 11/11

STYLE	SKU	DESCRIPTION	CARTON	STYLE	SKU
1497Y	3881497P	FULL / FULL STEP BUNK	QTY	1597Y	3801498P
1497-43F	36614976	FULL STEP END PANELS	1	1597-43F	36614988
1497-44	36714978	STEPS	1	1597-44	36714980
1497-46F	36414972	FULL END PANELS	1	1597-46F	36414984
1497-41	36914972	6 PIECE RAILS	1	1597-41	36914984
1497-48F	37314971	8 FULL SLATS	1	1597-48F	37314971

Cleaning and Care Guide

Your New Furniture

FOLLOWING THESE FEW BASIC STEPS WILL HELP YOU PROTECT YOUR INVESTMENT FOR YEARS OF ENJOYMENT TO COME.

Do not expose your furniture to any liquids.

Wipe up spilled liquids immediately with a soft, slightly damp cloth in the direction of the wood grain.

For stone surfaces, soak liquids up with a paper towel and wipe dry to avoid any staining.

Avoid harsh commercial cleaners, glass cleaners and spray polishes on wood.

Do not expose your furniture to strong of direct sunlight, leave near

heat outlets or air conditioning units, of open windows and dampness. Excessive exposure to sunlight and heat can cause your furniture's finish to start fading.

Extreme temperatures and humidity changes can cause wood cracking and splitting.

Do not place rubber of plastic materials on the wood finish.

Chemicals within the plastic or rubber may react with the finish if left in contact for a long period of time. Use a strip of felt or cork.

Never place hot objects on any furniture surface.

Use a hot plate between your furniture and hot objects to protect the finish.

Frequently dust surfaces with a clean, damp, lint free cloth.

Abrasive build up can cause damage a finish over time. Small scratches and marks can be touched up or covered with a mark or scratch remover or a touch up stick. These can be purchased from any paint or hardware store.

WARNING:

TO HELP PREVENT SERIOUS OR FATAL INJURIES FROM ENTRAPMENT OR FALLS:

- Never allow a child under 6 years on upper bunk.
- Only use a mattress that is 200cm long and 120cm wide on Twin upper bunk.
- Ensure thickness of mattress does not exceed 18cm and mattress is at least 13 cm below upper edge of guardrails.
- Use guard rails on both sides of upper bunk.
- Prohibit horseplay on or underbeds. Prohibit jumping on the bed.
- Prohibit more than one person on upper bunk.
- Use ladder for entering and leaving upper bunk.
- If the bunk bed will be placed next to a wall, the guardrail that runs the full length of the bed should be placed against the wall to prevent entrapment between the bed and wall.
- The use of water or sleep flotation mattresses is prohibited.

STRANGULATION HAZARD

WARNING: "Bunk beds and high beds can present a serious risk of injury from strangulation if not used correctly. Never attach or hang items to any part of the bunk bed that are not designed to be used with the bed, for example, but not limited to ropes, strings, cords, hooks, belts and bags".

WARNING: "High beds and the upper bed of bunk beds are not suitable for children under six years due to the risk of injury from falls".

WARNING: "Children can become trapped between the bed and the wall, a roof pitch, the ceiling, adjoining pieces of furniture (e.g. cupboards) and the like. To avoid risk of serious injury the distance between the top safety barrier and the adjoining structure shall not exceed 75 mm or shall be more than 230 mm".

WARNING: "Do not use the bunk bed/high bed if any structural part is broken or missing".

All assembly fittings should always be tightened properly and checked periodically.

Always follow the manufacturer's instructions.

Ventilation of the room is necessary in order to keep the humidity low and to prevent mold in and around the bed.

Please refer to the attached assembly instruction for the method of cleaning and maintenance.

DO NOT REMOVE THIS LABEL