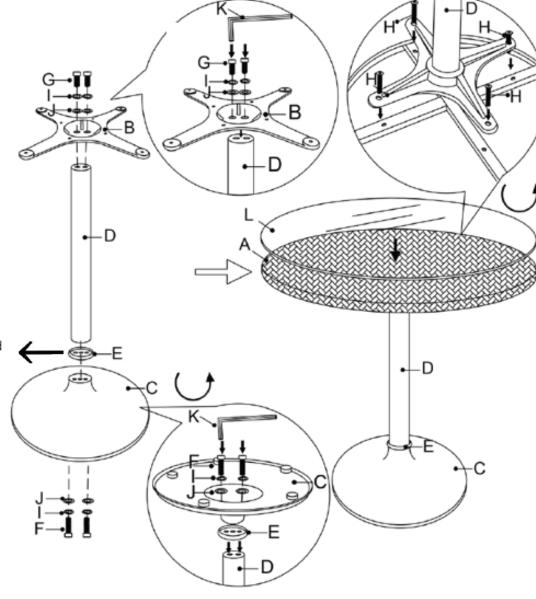
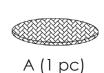
Assembly Instructions **ERLEND Round Dining Table**

PLEASE NOTE: Check that you have received all components and hardware before assembling. If you are missing any parts, contact your retailer.

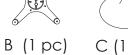


Attention: Small circle should face up and large circle should face down.











C (1pc) D (1 pc)



















L (1 pc)



G (2 pcs) Ø12x38mm

H (4 pcs)

I (4 pcs) Ø12x21mm Ø13x2.5mm Ø20x2mm

J (4 pcs)

K (2 pcs) 60x20mm 80x30mm

