Assembly Instructions

HFVC 8470/8471-1 LEG DNG TABLE

SKU#42184705/42184717

ROOMS TO GO

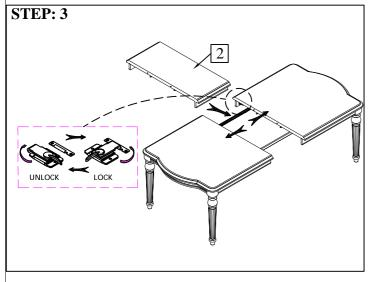
This product is manufactured by HFVC for

*****C**aution: Please read all instructions carefully before starting the assembly process. These part are cumbersome and heavy. Therefore, two people are recommended in order to prevent personal injury and ensure the parts are not damaged during the assembly.

Code	PART LIST		
1	Table Top	\Diamond	1PC
2	Table Leaf	\diamond	1PC
3	Table Leg		4PCS

					•0		
STE	P: 1			G	Do	mana	S
	(Z		$ \leq 1 $	- ∦ 1	1:1 / Ke	move	
	14			C B		\gg	
	/ /	XII.		▓⋬╲			
6	Sel			• X			E
		<u>(Remove</u>					
	i/			\searrow		$\langle \rangle$	
					\sim		$ \rangle$
F							
					- Sta	X	
)//	\sim			•		
	\sim			1			
				\sim			
		All a			1:2		

Remove the wooden protecting block as shown.



Assembling the table leaf into the table.

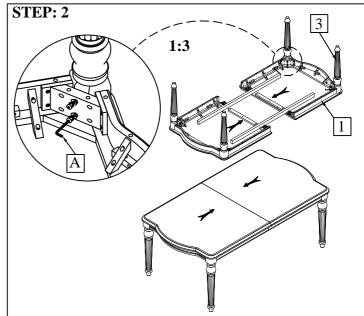
Hardware Pack location(s) HFVC 8470/8471-1 LEG DNG TABLE SKU# 42184705/42184717

MADE IN VIETNAM

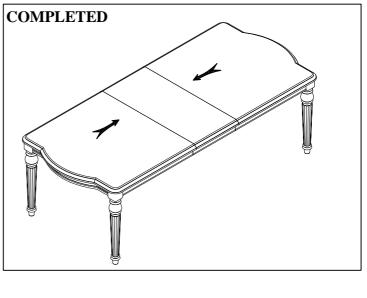
Residential Use Only

Step	Code	HARDWARE LIST		
1	A	4mm Allen key	2	1pc

TOOLS REQUIRED (NOT PROVIDED)		
Description	Sketch	
Phillips Screwdriver		



Assemble the legs with the top table. Not the bolt were pre-intsalled on the table corners.



Version 1: 23-Feb-2024

1 OF 1