drew & jonathan

## **ASSEMBLY INSTRUCTION**

PULA: 3770-502 - Wood Back Counter Stool

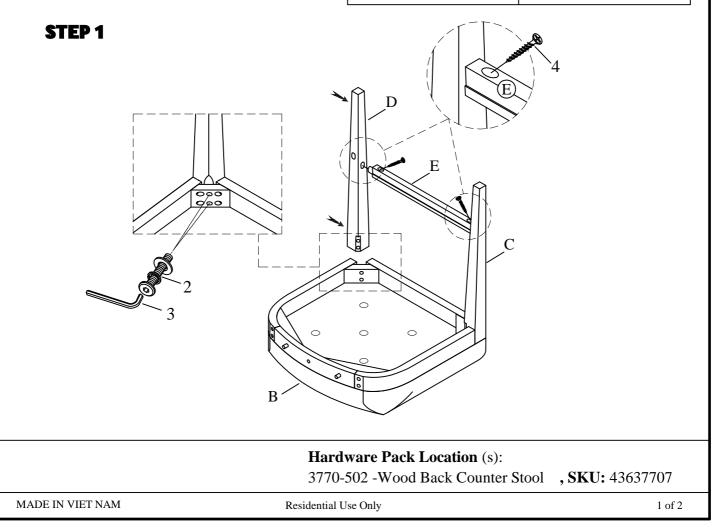
SKU: 43637707

## This product is manufactured by PULA for **Rooms To Go**

\*\*\* Caution: Please read all instructions carefully before starting the assembly process. These parts are cumbersome and heavy Therefore, two people are recommended in order to prevent personal injury and ensure the parts are not damaged during the assembly \*\*\* Remark: DO NOT FULLY Tighten all bolts until assembly is completed.

Code	PARTS LIST :		
A	Chair back (Wood)		1Pc
В	Seat frame		1Pc
С	Front leg (left)		1Pc
D	Front leg (right)		1Pc
Е	Front Stretcher		1Pc
F	Side Stretcher (left)		1Pc
G	Side Stretcher (right)		1Pc

Code	HARDWARE LIST				
1	¢1/4" x 19*2mm Flat Wash	er	1Pc		
	Ø1/4" Spring Washer		1Pc		
	Ø1/4" x 20 x <b>2"</b> Allen Head H	Bolt	1Pc		
2	Ø5/16" x 19*2mm Flat Was	her	8Pcs		
	Ø5/16" Spring Washer		8Pcs		
	Ø5/16" x 18 x <b>3"</b> Allen Head	x 18 x <b>3'</b> Allen Head Bolt			
3	4mm Allen Key	<u> </u>	1Pc		
4	<b>#</b> 8 x <b>1-1/4'</b> Screw	( <b>]</b>	6Pcs		
Tool Required (not provided)					
Phillip Screwdriver					
4					



drew& jonathan

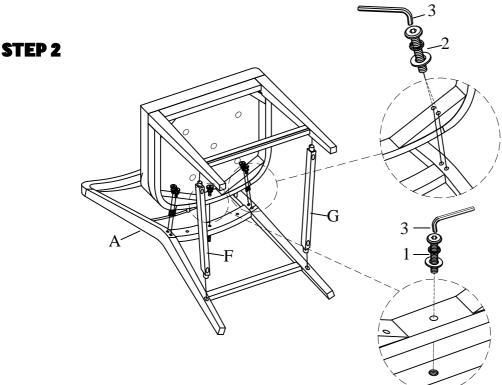
## **ASSEMBLY INSTRUCTION**

PULA: 3770-502 - Wood Back Counter Stool

SKU: 43637707

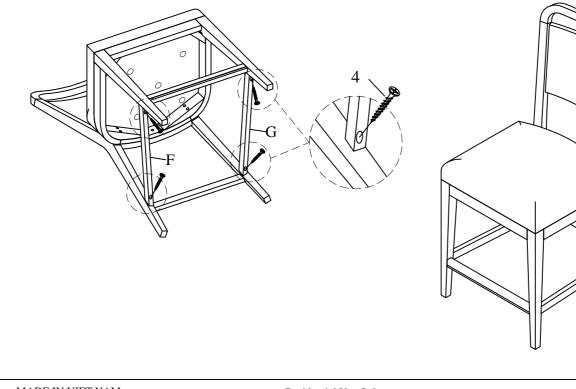
## This product is manufactured by PULA for **Rooms To Go**

\*\*\* Caution: Please read all instructions carefully before starting the assembly process. These parts are cumbersome and heavy Therefore, two people are recommended in order to prevent personal injury and ensure the parts are not damaged during the assembly \*\*\* Remark: DO NOT FULLY Tighten all bolts until assembly is completed.



**STEP 3** 

Complete



MADE IN VIET NAM

Residential Use Only