Hand ROOMS TO GO PATIO"

Assembly Instructions

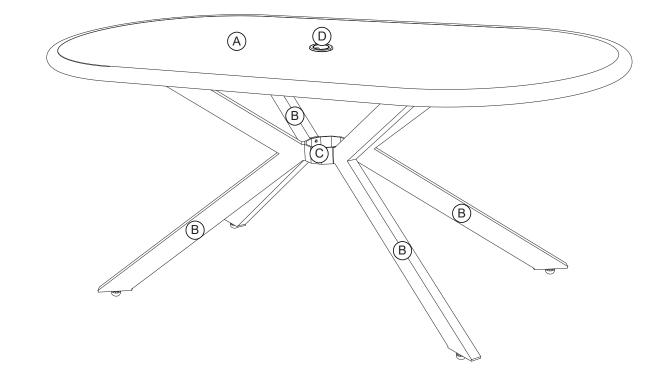
SUNNY SYPR LOGEN OVAL DINING TABLE

Manufactured for Rooms To Go

SKU: 74100303

| No. | PARTS LIST | | QTY |
|-----|------------------|----------|-----|
| А | TABLE TOP | <u> </u> | 1 |
| В | TABLE LEG | | 4 |
| С | LEG CONNECT PART | | 1 |
| D | UMBRELLA RING | E (| 1 |

| No. | HARDWARE PACK | | QTY |
|-----|---------------|-------------------|-----|
| AA | | BOLT ¼"-17 x 20mm | 16 |
| BB | 0 | WANSHER 1/4" | 16 |
| СС | | ALLEN KEY | 1 |
| DD | 0 | CAP 1/4" | 16 |



Hardware Pack Location(s): Bottom of the table top.

LOGEN OVAL DINING TABLE,74100303

Assembly Instructions

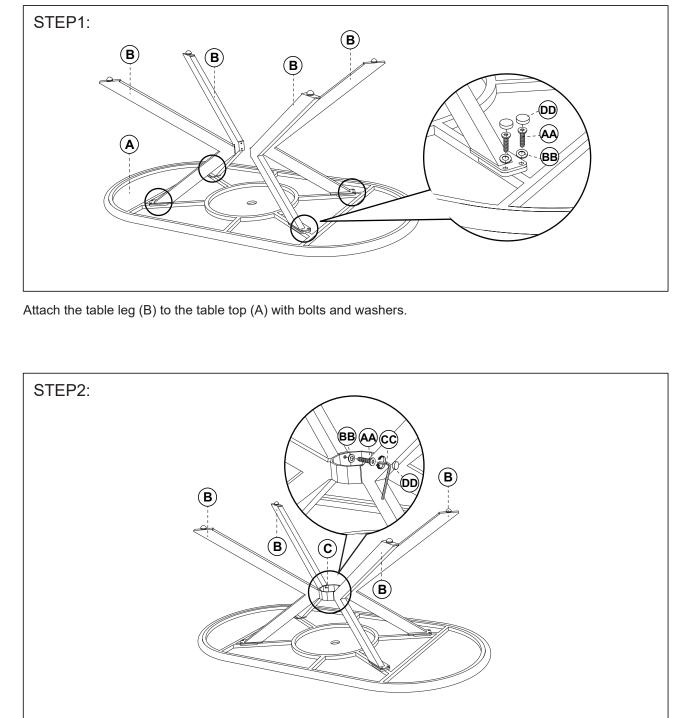
SUNNY SYPR LOGEN OVAL DINING TABLE

ROOMS TO GO PATIO"

Manufactured for Rooms To Go

SKU: 74100303

***Caution: Please read this instruction carefully before starting the assembly process, make sure all parts are present. Do not completely fasten each screw until all the bolts are properly fixed. These parts are cumbersome and heavy, 2 person assembly is recommended in order to prevent personal injury and parts damage.



Attach the leg connect part (C) to the table leg (B) with bolts and washers, using allen key to tighten all the bolts, and then cover all caps.

Assembly Instructions

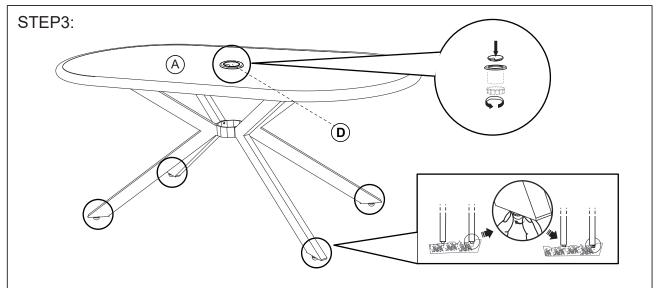
SUNNY SYPR LOGEN OVAL DINING TABLE

ROOMS TO GO PATIO"

Manufactured for Rooms To Go

SKU:74100303

***Caution: Please read this instruction carefully before starting the assembly process, make sure all parts are present. Do not completely fasten each screw until all the bolts are properly fixed. These parts are cumbersome and heavy, 2 person assembly is recommended in order to prevent personal injury and parts damage.



Attach the umbrella ring (D) to the table top (A), and adjust the foot leveler, assembly complete.

IMPORTANT SAFETY INSTRUCTIONS

When using furnishing, basic precautions should always be followed, including the following: Read all instructions before using (this furnishing).

To reduce the risk of injury to persons:

1. Close supervision is necessary when this furnishing is used by, or near children, or disabled persons, if applicable.

2. Use this furnishing only for its intended use as described in these instructions. Do not use attachments not recommended by the manufacturer.

WARNING:

*Table is not to be used as a seating surface. Improper use of this product or failure to use may result in injury.

*Table is not to be used as a standing surface. Improper use of this product or failure to use may result in injury. *Do not use abrasives or sharp tools when cleaning surface.

*During varying weather conditions and winter period, we strongly recommend that the table be stored in a dry area with a suitable cover. Before storage, please insure the table is clean and dry.