


ASSEMBLY INSTRUCTIONS

EFAR FK3P TESSERE BAR TABLE W HOLE SKU# 76422220

Manufactured by EFAR for Rooms To Go

		Hardware	Q'TY
A	Leg		4рс
В	Table top		1pc
С	Umbrella cap		1pc
D	Flat Washer		8pcs
Е	Spring Washer	Q	8pcs
F	Hex nut		8pcs
G	Wrench		1pc



Hardware Pack Location(s): EFAR TESSERE BAR TABLE W HOLE SKU# 76422220

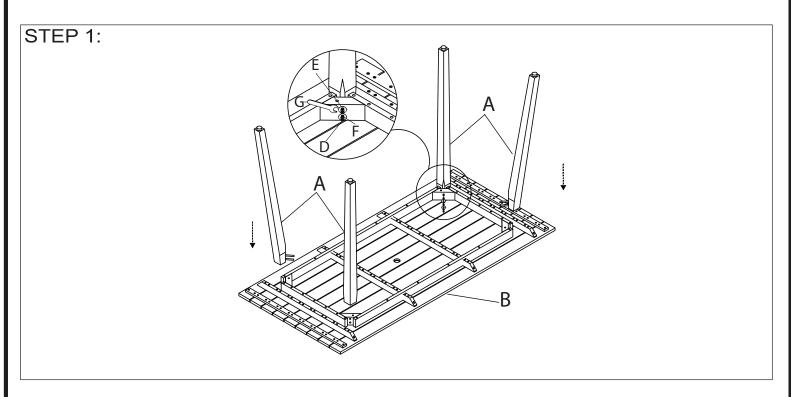


ASSEMBLY INSTRUCTIONS

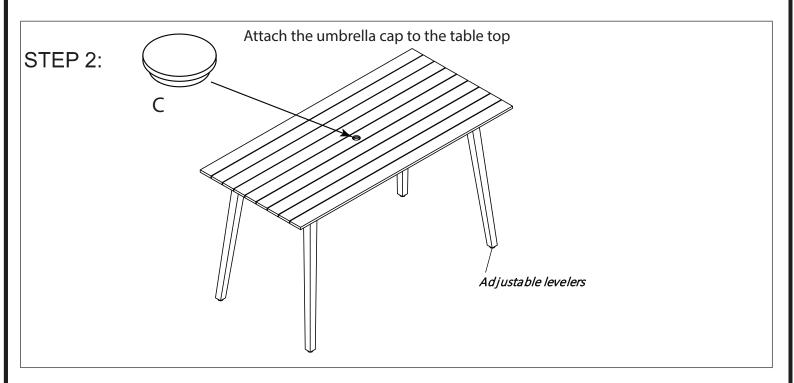
EFAR FK3P TESSERE BAR TABLE W HOLE SKU# 76422220

Manufactured by EFAR for Rooms To Go

***Caution: Please read all instructions carefully before starting the assembly process. These parts are cumbersome and heavy. Therefore, two people are recommended in order to prevent personal injury and insure the parts are not damaged during the assembly.



Place the Table top on the clean, soft surface as a blanket or carpet. Assemble the Leg part (A) to the Table top (B) by Flat washer, Spring washer, Hex nut (D,E,F) and loosely tighten with Wrench (G). When inserting the Hex nuts, loosely tighten each about 5-6 full turns and ensure each of the 4 Hex nuts fit well. Once all 4 are inserted and loosely tightened, proceed to fully tighten each Hex nut.



After assembling, your product is ready to use.