ASSEMBLY INSTRUCTIONS

ITEM NO.: T444/T445-04
ROUND AND TABLE

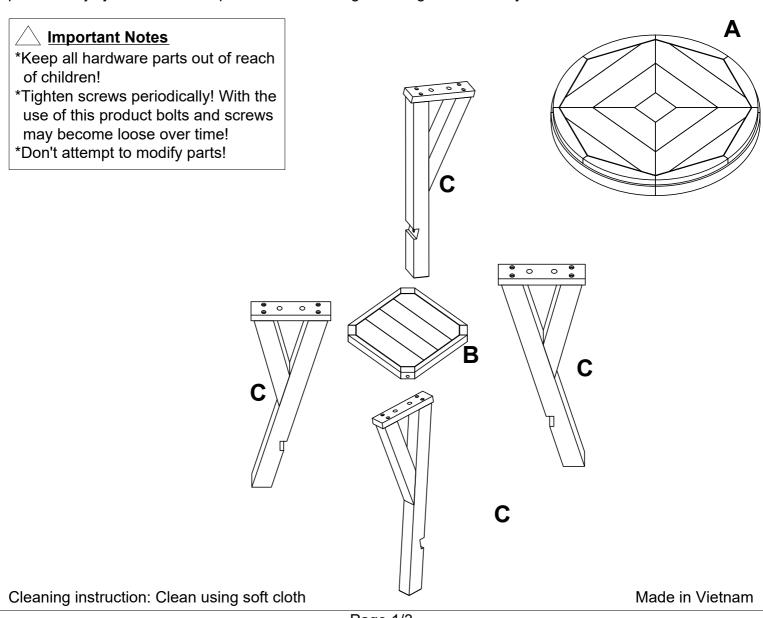
Thank you for purchasing this quality product. Place all wooden parts on a clean and smooth surface such as a rug or carpet to avoid the parts from being scratched. Be sure to check all packing materials carefully for small parts may have come loose inside the carton during shipment, clarify and count all parts and compare with the parts list below. Do not tighten all screws / bolts until all completely assembled.

Parts List				
No.	Description	Q.ty		
Α	Table Top	1PC		
В	Bottom shelf	1PC		
С	Leg	4PCS		

Hardware List					
No.	Description	Sketch	Size	Q.ty	
1	Allen Key		M4	1pc	
2	Allen Bolt		5/16" x 38mm	8pcs	
3	Allen Bolt		1/4" x 40mm	4pcs	
4	Spring Washer	0	Ø13 x 5/16" x 1.8mm	8pcs	
5	Flat Washer	0	Ø19 x 5/16" x 1.8mm	8pcs	
6	Spring Washer	0	Ø11 x ½ x 1.8mm	4pcs	
7	Flat Washer	0	Ø19 x ¹ / ₄ " x 1.8mm	4pcs	

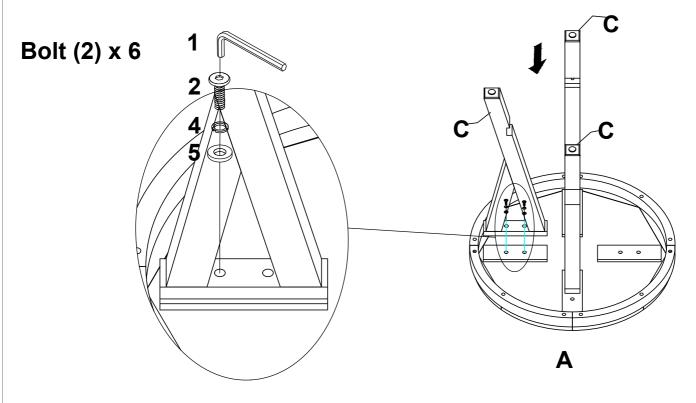
NOTE: YOU WILL ALSO NEED A SCREWDRIVER (NOT PROVIDED)

These parts are cumbersome and heavy. Therefore, two people are recommended in order to prevent personal injury and insure the parts are not damaged during the assembly.

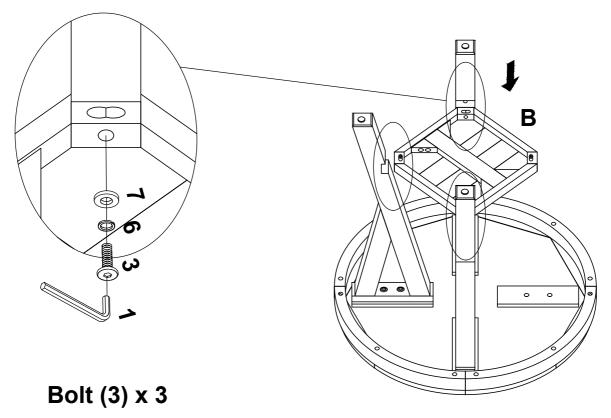


Page 1/3

STEP 1: Do not fully tighten the bolts until all parts have been assembled.



STEP 2: Using the Allen key to tighten all bolts.

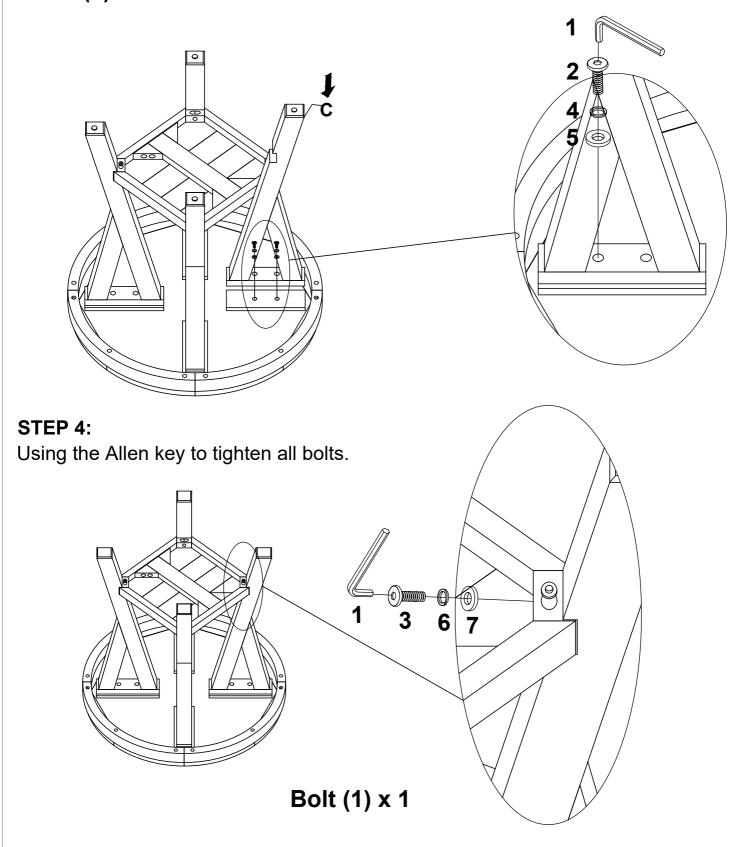


ASSEMBLY INSTRUCTIONS

ITEM NO.: T444/T445-04
ROUND AND TABLE

STEP 3: Do not fully tighten the bolts until all parts have been assembled.

Bolt (2) x 1



Cleaning instruction: Clean using soft cloth

Made in Vietnam