
ASSAMBLE SHEET FRONT

CARE AND MAINTENANCE

- 1. Do not use acids or alkaline cleaning agents.
- 2. Sharp objects will damage and scratch the surface.
- 3. Wipe the surface with a soft, damp cloth.
- 4. Please make sure that you have all parts indicated before you begin assembly of this item
- 5. This item should be assembled on a soft surface to prevent scratching the finish during assembly
- 6. This item may require periodic tightening



SIZE: A4 SIZE

BACK

Part List and Hardware List

PART	DESCRIPTION	PICTURE	QUANTITY
А	Baria Black Wooden Mirror	and the same of th	1X
В	Anchor		3X
A	Screw		3X
A	Cleat		1X

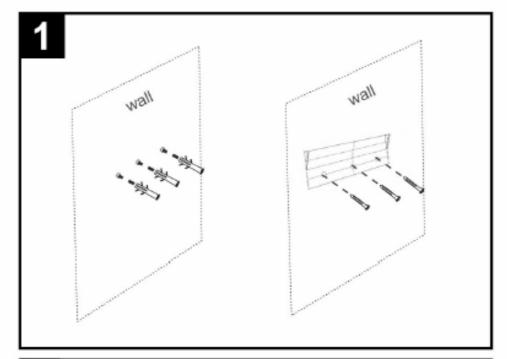
PREPARATION

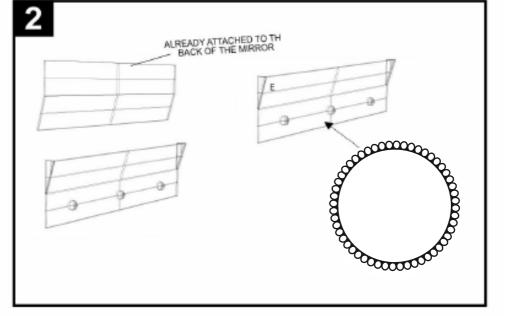
Before beginning assembly of product, make sure all parts are present.

Compare parts with package contents list and hardware contents list.

If any part is missing or damaged, do not attempt to assemble the product.

Estimated Assembly Time: 5 minutes.





SIZE: A4 SIZE